## **BCPS SCHOOL STAFF CUSTOMER SURVEY 2024**

run on 09/10/2024





### surveys BCPS SCHOOL STAFF CUSTOMER SURVEY 2024

run on 09/10/2024

Custom Survey 1 survey(s) 52 response(s)

Report Filters		
School:	Ethnicity:	Experience:
N/A	N/A	N/A
Gender:	Role:	Tag:
N/A	N/A	N/A

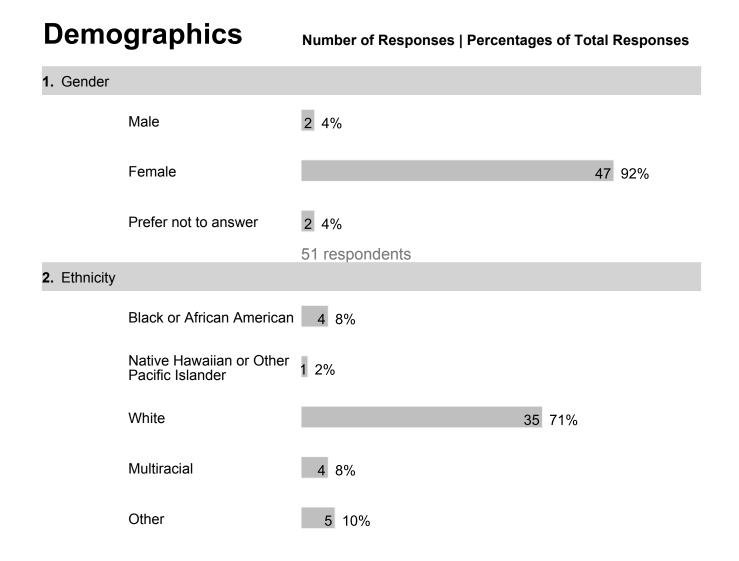


### **BCPS SCHOOL STAFF CUSTOMER SURVEY 2024**

run on 09/10/2024

Custom Survey 1 survey(s) 52 response(s)

#### **BCPS SCHOOL STAFF CUSTOMER SURVEY 2024**







Hispanic 25 52%

Not Hispanic or Latino 21 44%

Prefer not to answer 2 4%

48 respondents

#### 4. Role

Support Staff 7 13%

Teacher 33 63%

Educational Support Professional

2 4%

Clerical

4 8%

**Facilities** 

1 2%

Other

5 10%

52 respondents

### 5. Experience

1 - 3 years

9 17%

4 - 10 years

10 19%

11 - 20 years 20 38%

More than 20 years 13 25%

# C. Safety

1. I feel safe at my school.				
Strongly Agree	37 71%			
Agree	12 23%			
Neutral	3 6% 52 respondents			
2. I would recommend my school to my friends a				
Strongly Agree	36 69%			
Agree	10 19%			
Neutral	4 8%			
Disagree	2 4% 52 respondents			
3. The next 4 questions ask about bullying. Bullying is when 1 or more students tease, threaten, spread rumors about, hit, shove, or hurt another student over and over again. It is not bullying when 2 students of about the same strength or power argue, fight or tease each other in a friendly way. Have students bullied or cyberbullied one another at school this year?				
Strongly Agree	5 10%			
Agree	7 13%			
Neutral	14 27%			
Disagree	16 31%			

Strongly Disagree	10 19% 52 respondents	
4. Has a student reported an incident of bullying of		
Yes	6 12%	
No		88%
5. After an incident of bullying or cyberbullying wa	52 respondents	all that annly):
J. Alter all includent of bullying of cyberbullying wa	as reported to the, I did the following (check	. απ ιπαι αρριγ <i>)</i> .
Reported the incident to administration	4 8%	
Addressed the incident myself	4 8%	
Confronted the alleged bully(ies) directly	2 4%	
Contacted the parents/guardians of the alleged bully(ies)	3 6%	
Does not apply to me	47	90%
	52 respondents	
6. After addressing the bullying or cyberbullying re	reported to me, the bullying:	
Stopped	5 10%	
Does not apply to me	47	90%
	52 respondents	

-	I.a				الماما الماما	II.		-4
1.	in my	' SCNOOI,	rules	are a	ppilea	equally	/ to	students

Strongly Agree 33 63%

Agree 16 31%

Neutral 2 4%

Disagree 1 2%

# D. Equity

1. My school provides an equitable and inclusive environment for staff.

Strongly Agree 31 60%

Agree 16 31%

Neutral 4 8%

Disagree 1 2%

## **E. School Support**

1. Our school provides teachers with sufficient instructional material and informational resources to meet students' needs.

Strongly Agree 29 56%

Agree 18 35%

Neutral 2 4%

Disagree 3 6%

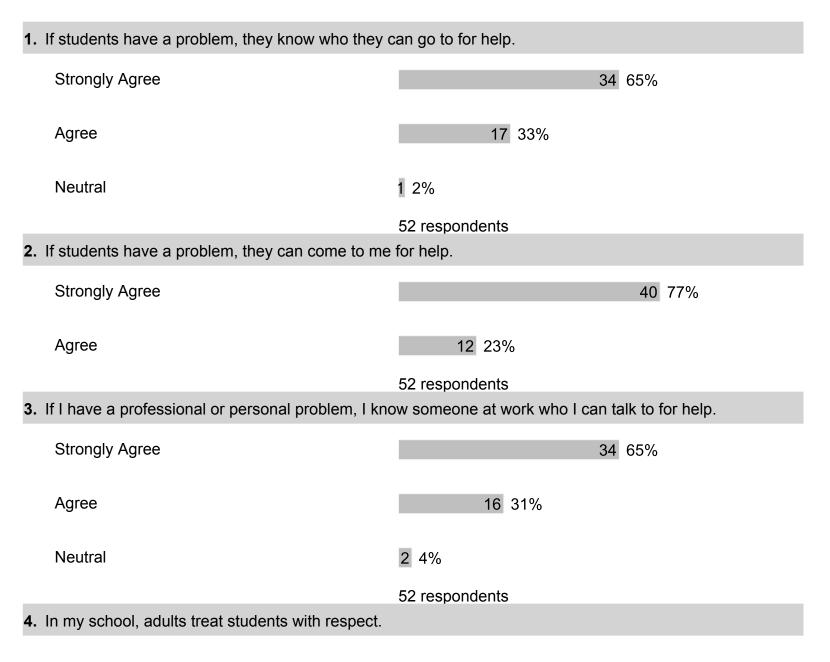
52 respondents

2. Teachers in our school use a variety of technology as instructional resources.

Strongly Agree 35 67%

Agree 17 33%

## F. Wellness Support



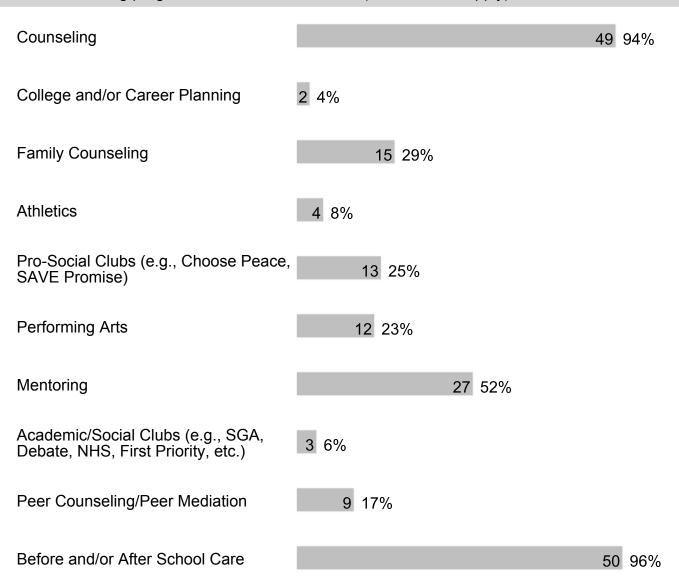
Strongly Agree	32 62%
Agree	16 31%
Neutral	2 4%
Disagree	2 4%
	52 respondents
. In my school, students treat adults with respect.	
Strongly Agree	19 37%
Agree	23 44%
Neutral	4 8%
Disagree	6 12%
	52 respondents
. In my school, colleagues/adults treat each other	
Strongly Agree	26 50%
Agree	22 42%
Neutral	2 4%

Disagree

2 4%

52 respondents

7. At my school the following programs/services are available (check all that apply):



		Tutoring (e.g., push-in, pull-out, etc.)		41 79%
		Extended Learning Opportunities (ELO)	29 56%	
		Other	8 15%	
			52 respondents	
8.	Our school	ol implements changes based on the fee	edback from staff.	
	Strongly	Agree	21 40%	
	Agree		20 38%	
	Neutral		9 17%	
	Disagre	e	2 4%	
			52 respondents	
9.	Our school	ol maintains facilities that support stude	nt learning.	
	Strongly	Agree	27 52%	
	Agree		23 44%	
	Disagre	e	2 4%	
			52 respondents	
10	. I enjoy e	eating food prepared by the cafeteria.		

	Strongly Agree	5 10%
	Agree	15 29%
	Neutral	20 38%
	Disagree	6 12%
	Strongly Disagree	6 12%
		52 respondents
1.	Families regularly participate in school involvem	
	Strongly Agree	29 56%
	Agree	19 37%
	Neutral	3 6%
	Disagree	1 2%
		52 respondents
2.	Our school has a family resource center and/or a	
	Strongly Agree	20 38%
	Agree	19 37%

Neutral	13	25%
---------	----	-----

52 respondents

13. Our school asks families for their ideas on the best way to communicate school-related information.

 Strongly Agree
 25 48%

 Agree
 19 37%

52 respondents

8 15%

Neutral

## **G.** Accountability

1. Our school has a culture of high expectations. Strongly Agree 37 71% Agree 11 21% Neutral 2 4% Disagree 2 4% 52 respondents 2. Our school has a continuous improvement process. Strongly Agree 34 65% 16 31% Agree Neutral 1 2% Disagree 1 2% 52 respondents 3. Our school's leaders expect staff members to hold all students to high academic standards. Strongly Agree 37 71% Agree 14 27% Disagree 1 2% 52 respondents 4. Our school's leaders hold themselves accountable for student learning.

S	trongly Agree	31 60%
Α	gree	17 33%
N	leutral	3 6%
D	isagree	1 2% 52 respondents
<b>5.</b> Ou	ır school's leaders hold all staff mem	bers accountable for student learning.
S	trongly Agree	37 71%
Α	gree	10 19%
N	leutral	4 8%
D	isagree	1 2% 52 respondents
<b>6.</b> l re	eceive feedback from my supervisor	regarding my professional performance.
S	trongly Agree	38 73%
Α	gree	12 23%
N	leutral	<ul><li>2 4%</li><li>52 respondents</li></ul>
<b>7.</b> Ou learnii		staff members on criteria designed to improve teaching and
S	trongly Agree	32 62%
A	gree	17 33%
N	leutral	3 6%

52 respondents 8. In our school, staff members use multiple types of assessments and data to modify instruction and address the unique learning needs of all students. Strongly Agree 32 62% Agree 18 35% Neutral 2 4% 52 respondents 9. Our school uses the results of student assessments to improve teaching and learning. Strongly Agree 31 61% Agree 18 35% 2 4% Neutral 51 respondents 10. Our school's leaders use data to monitor student progress, student achievement and our school improvement goals. Strongly Agree 39 75% Agree 12 23% Neutral 1 2% 52 respondents 11. In our school, a formal process is in place to support new staff members in their professional practice. 26 50% Strongly Agree

16 31%

9 17%

Agree

Neutral

	Disagree	1 2%
	Disagree	52 respondents
2.	My lessons provide opportunities for s	students to be actively engaged in their learning.
	Strongly Agree	32 63%
	Agree	13 25%
	Neutral	6 12%
3.	I structure lessons, tasks and activitie	51 respondents students' use of digital tools for learning.
	Strongly Agree	29 57%
	Agree	15 29%
	Neutral	7 14%
1	Luca student achievement data to me	51 respondents
4.	Tuse student achievement data to mo	odify and adjust materials and lessons for my students.
	Strongly Agree	32 62%
	Agree	13 25%
	Neutral	7 13%
5.	I use formative assessments to monit	52 respondents or student progress.
	Strongly Agree	32 63%
	Agree	12 24%
	Neutral	7 14%

<b>16.</b> stud	I participate in targeted professional le dents.	earning activities designed to meet the individual needs of my
	Strongly Agree	33 63%
	Agree	13 25%
	Neutral	6 12%
17.	Teachers participate in collaborative l	52 respondents earning communities across grade levels and/or content areas.
	Strongly Agree	31 60%
	Agree	16 31%
	Neutral	3 6%
	Disagree	<ul><li>2 4%</li><li>52 respondents</li></ul>
18.	The school ensures I receive formal to	raining in the use of student assessment data.
	Strongly Agree	27 52%
	Agree	19 37%
	Neutral	5 10%
	Disagree	1 2% 52 respondents
19.	In our school, staff members provide	
	Strongly Agree	30 59%

	Agree	13 25%
	Neutral	6 12%
	Disagree	2 4%
	In our school, staff members participa school.	51 respondents te in continuous professional learning based on identified needs of
	Strongly Agree	30 58%
	Agree	21 40%
	Neutral	1 2% 52 respondents
21.	I am provided with professional development	opment opportunities that are relevant to my role.
	Strongly Agree	31 60%
	Agree	18 35%
	Neutral	3 6%
22.	Our school shares responsibility for st	52 respondents tudent learning with its staff, parents and community members.
	Strongly Agree	31 60%
	Agree	19 37%
	Neutral	1 2%
	Disagree	1 2%
		52 respondents

23.	I feel confident in my classroom mana	gement strategies.	
	Strongly Agree	33 65%	
	Agree	14 27%	
	Neutral	4 8%	
		51 respondents	
24.	Our school ensures the effective use	of funds available through the budget, grants, awards, etc.	
	Strongly Agree	28 54%	
	Agree	16 31%	
	Neutral	8 15%	
		52 respondents	
25.	Teachers keep parents informed regularly about their child's progress and how they are being graded.		
	Strongly Agree	31 60%	
	Agree	18 35%	
	Neutral	3 6%	
		52 respondents	
26.	Most teachers report student progress	s in easy to understand language to families.	
	Strongly Agree	28 55%	
	Agree	18 35%	
	Neutral	5 10%	
		51 respondents	
27.	I provide students with timely feedbac	k about their learning.	

	Strongly Agree	24 48%					
	Agree	21 42%					
	Neutral	5 10%					
28.	50 respondents  28. I schedule conferences to share student learning progress with families.						
	2 times per year	29 56%					
	3 or more times per year	8 15%					
	Does not apply	15 29%					
<b>29</b> . (SA	52 respondents  29. Our school provides opportunities for stakeholders to be involved through the School Advisory Council (SAC) and/or the School Advisory Forum (SAF).						
	Strongly Agree	37 71%					
	Agree	13 25%					
	Neutral	2 4% 52 respondents					
30.	Our school's leaders ensure staff med	mbers use supervisory feedback to improve student learning.					
	Strongly Agree	31 60%					
	Agree	18 35%					
	Neutral	3 6% 52 respondents					

31.	I regularly post information online or send home a newsletter.				
	Strongly Agree	27 52%			
	Agree	10 19%			
	Neutral	12 23%			
	Disagree	3 6%			
32.	52 respondents Our school communicates well about its goals and activities.				
	Strongly Agree	34 65%			
	Agree	17 33%			
	Disagree	1 2% 52 respondents			
33.	Our school communicates information in ways that are easy for families to understand.				
	Strongly Agree	34 67%			
	Agree	16 31%			
	Strongly Disagree	1 2% 51 respondents			
34.					
	Emails	51 98%			
	Texts	32 62%			

Phone calls		36 69%
Personal visits	28	54%
	52 respondents	

## **H.** Additional Information

1. What else would you like to tell us?

Free form text answers are available in the exported CSV report