BCPS PARENT CUSTOMER SURVEY 2024 (English, Spanish, Portuguese and Haitian Creole)

run on 09/10/2024





surveys BCPS PARENT CUSTOMER SURVEY 2024 (English, Spanish, Portuguese a...1

run on 09/10/2024

Custom Survey 1 survey(s) 115 response(s)

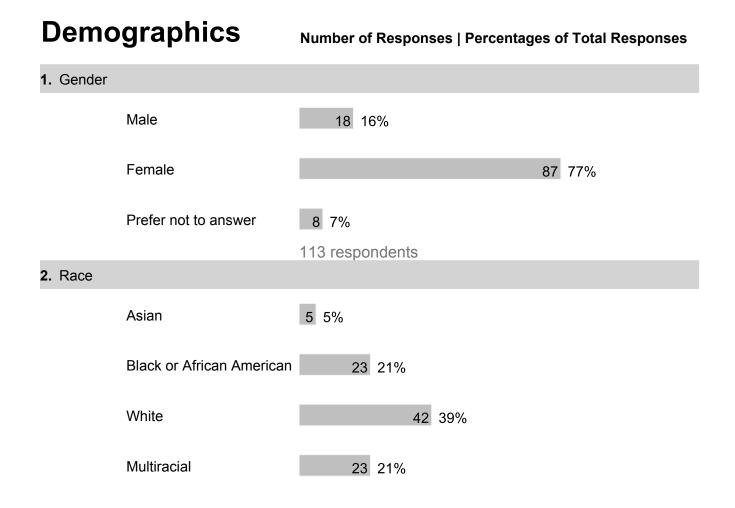
Report Filters				
School: N/A	Race: N/A	Grade: N/A		
Gender: N/A	Ethnicity: N/A	Tag: N/A		



BCPS PARENT CUSTOMER SURVEY 2024 (English, Spanish, Portuguese

Custom Survey 1 survey(s) 115 response(s)

BCPS PARENT CUSTOMER SURVEY 2024 (English, Spanish, Portuguese and Haitian Creole)



Other 15 14%

108 respondents

3. Ethnicity

Hispanic 60 56%

Non-Hispanic or Latino 39 36%

Prefer not to answer 9 8%

108 respondents

4. Grade

Grade PK 3 3%

Grade K 7 6%

Grade 1 17 15%

Grade 2 14 12%

Grade 3 25 22%

Grade 4 23 20%

Grade 5 21 19%

Grade 8 1%

Grade 9 1%

Grade 11 1%

B. Safety

1. My child feels safe at school. 70 62% Strongly Agree 25 22% Agree Neutral 11 10% Disagree 5 4% Strongly Disagree 2 2% 113 respondents 2. My child's school is clean and well-maintained. Strongly Agree 68 60% 34 30% Agree 4 4% Neutral Disagree 6 5% 2 2% Strongly Disagree 114 respondents 3. I would recommend my child's school to my friends and/or family. Strongly Agree 67 59% Agree 19 17% Neutral 12 11%

Disagree	4 4%	
Strongly Disagree	12 11% 114 respondents	
student over and over again. It is not bullying	threaten, spread rumors about, hit, shove or hurt another when 2 students of about the same strength or power argue, ve students bullied or cyberbullied your child at school this year?	
Strongly Agree	14 12%	
Agree	9 8%	
Neutral	22 19%	
Disagree	29 26%	
Strongly Disagree	39 35% 113 respondents	
. After my child was bullied, I contacted school staff.		
Strongly Agree	14 13%	
Agree	8 7%	
Neutral	9 8%	
Disagree	2 2%	
Does Not Apply	78 70% 111 respondents	
6. After I contacted school staff, the bullying I		
Strongly Agree	9 8%	

Agree 8 7%

Neutral 12 11%

Disagree 3 3%

Strongly Disagree 1%

Does Not Apply 78 70%

111 respondents

C. Equity

1. Our school provides an equitable and inclusive environment for students.

Strongly Agree 60 54%

Agree 30 27%

Neutral 15 14%

Disagree 2 2%

Strongly Disagree 4 4%

111 respondents

2. Intentionally Left Blank

5 42%

1 8%

3 25%

3 25%

D. School Support

1. Our school provides sufficient material resources (books, computers, learning materials, etc.) to meet student needs.

Strongly Agree 62 55%

Agree 37 33%

Neutral 9 8%

Disagree 3 3%

Strongly Disagree 2 2%

113 respondents

2. Our school provides qualified staff members to support student learning.

Strongly Agree 66 58%

Agree 30 26%

Neutral 12 11%

Disagree 4 4%

Strongly Disagree 2 2%

114 respondents

3. At school, my child has up-to-date computers and other technology to learn.

Strongly Agree 58 51%

Agree 39 34%

Neutral 12 11%

Disagree 2 2%

Strongly Disagree 3 3%

E. Wellness Support

1. If my child has a problem, they know who they can go to for help. 57 50% Strongly Agree 40 35% Agree Neutral 10 9% 4 4% Disagree 3 3% Strongly Disagree 114 respondents 2. My child likes going to school. 68 60% Strongly Agree Agree 31 27% Neutral 8 7% 3 3% Disagree 4 4% Strongly Disagree 114 respondents

. I would recommend my child's school to my friends and/or family.			
Strongly Agree	71 62%		
Agree	25 22%		
Neutral	11 10%		
Disagree	2 2%		
Strongly Disagree	5 4%		
	114 respondents		
 Our school treats students with value, respect and 	d compassion.		
Strongly Agree	74 65%		
Agree	21 19%		
Neutral	11 10%		
Disagree	1%		
Strongly Disagree	6 5%		
	113 respondents		
5. The office staff is helpful and made me feel value	d as a parent/guardian.		
Strongly Agree	76 67%		

	Agree	27 24%
	Neutral	5 4%
	Disagree	2 2%
	Strongly Disagree	3 3%
		113 respondents
	When visiting the school, I am greeted with courte	
	Strongly Agree	80 70%
	Agree	29 25%
	Neutral	? 2%
	Disagree	1%
	Strongly Disagree	2 2%
		114 respondents
.	Phone calls to the school are answered in a polite	and respectful manner by the office staff.
	Strongly Agree	80 71%
	Agree	27 24%

Neutral 4 4%

Disagree 1%

Strongly Disagree 1%

113 respondents

8. At our school, the following programs/services are available (check all that apply):

Counseling 72 68%

College and/or Career Planning 5 5%

Family Counseling 19 18%

Athletics 16 15%

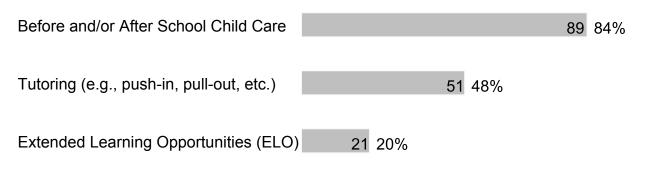
Pro-Social Clubs (e.g., Choose Peace, SAVE Promise) 13 12%

Performing Arts 25 24%

Mentoring 31 29%

Academics/Social Clubs (e.g., SGA, Debate, NHS, First Priority, etc.)

Peer Counseling/Peer Mediation 9 8%



Other 8 8%

106 respondents

9. At our school, my child participates in the following programs/services (check all that apply):

Counseling 7 11%

Athletics 6 9%

Pro-Social Clubs (e.g., Choose Peace, SAVE Promise) 7 11%

Performing Arts 16 24%

Mentoring 4 6%

Academics/Social Clubs (e.g., SGA, Debate, NHS, First Priority etc.) 5 8%

Before and/or After School Child Care 28 42%

Tutoring (e.g., push-in, pull-out, etc.) 20 30%

Extended Learning Opportunities (ELO) 7 11%

Other 10 15%

66 respondents

10. At our school, these are the following programs/services that my child values most or would value if they were available (check all that apply):

Counseling 14 18%

College and/or Career Planning 3 4%

Family Counseling 4 5%

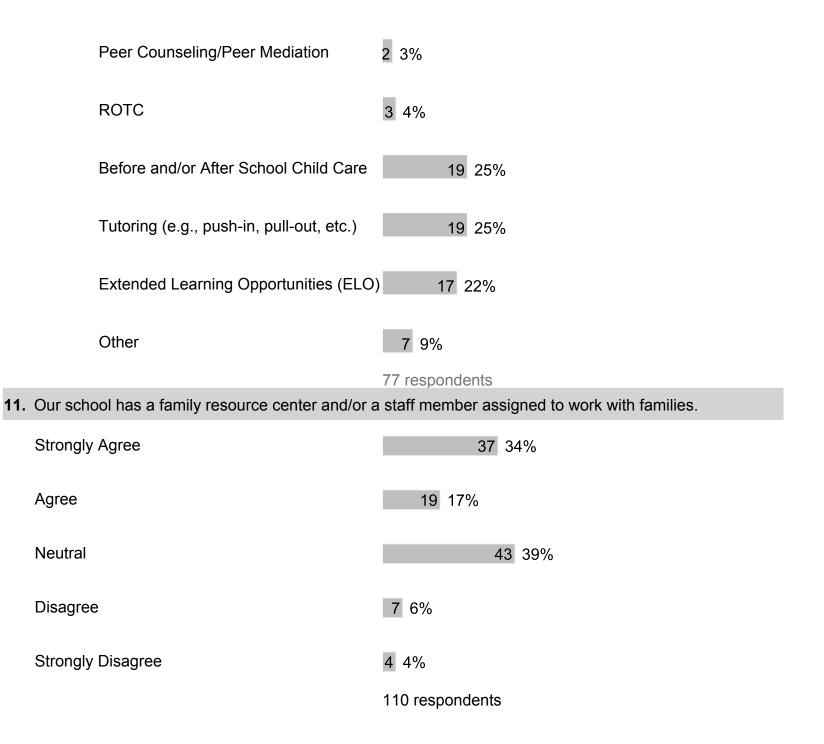
Athletics 36 47%

Pro-Social Clubs (e.g., Choose Peace, SAVE Promise) 21 27%

Performing Arts 29 38%

Mentoring 9 12%

Academics/Social Clubs (e.g., SGA Debate, NHS, First Priority, etc.)



F. Accountability

1. The principal is a positive educational leader at the school. Strongly Agree 71 62% Agree 24 21% Neutral 12 11% Disagree 3 3% Strongly Disagree 4 4% 114 respondents 2. The assistant principal(s) is a positive educational leader at the school. Strongly Agree 72 63% Agree 25 22% Neutral 10 9% Disagree 4 4% 3 3% Strongly Disagree 114 respondents 3. Our school's administration provides strong instructional leadership. Strongly Agree 67 59% 26 23% Agree

Neutral

11 10%

Disagree	5 4%	
Strongly Disagree	4 4% 113 respondents	
4. Our school has established goals and a plan for		
Strongly Agree	70 61%	
Agree	26 23%	
Neutral	13 11%	
Disagree	2 2%	
Strongly Disagree	3 3% 114 respondents	
Our school meets my expectations to prepare my child well for the next level of study.		
Strongly Agree	67 59%	
Agree	25 22%	
Neutral	11 10%	
Disagree	5 4%	
Strongly Disagree	6 5% 114 respondents	
6. Our school shares responsibility for student lear	ning with its staff, parents and community members.	
Strongly Agree	70 62%	
Agree	29 26%	

Neutral	7 6%
Disagree	3 3%
Strongly Disagree	4 4% 113 respondents
7. Our school has high expectations for students.	
Strongly Agree	69 61%
Agree	30 27%
Neutral	7 6%
Disagree	4 4%
Strongly Disagree	3 3% 113 respondents
8. My child's teachers provide curriculum that mee	
Strongly Agree	65 58%
Agree	32 28%
Neutral	5 4%
Disagree	6 5%
Strongly Disagree	5 4% 113 respondents
My child's teachers give work that challenges m	
Strongly Agree	64 57%

	Agree	31 28%
	Neutral	7 6%
	Disagree	7 6%
	Strongly Disagree	3 3% 112 respondents
10.	My child's teachers work as a team to help my	child learn.
	Strongly Agree	67 60%
	Agree	27 24%
	Neutral	9 8%
	Disagree	2 2%
	Strongly Disagree	7 6% 112 respondents
11.	My child's teachers use a variety of teaching st	
	Strongly Agree	68 61%
	Agree	24 21%
	Neutral	12 11%
	Disagree	4 4%
	Strongly Disagree	4 4% 112 respondents
12.	My child's teachers adjust the instruction to me	

Strongly Agree 60 53% 28 25% Agree Neutral 14 12% Disagree 4 4% Strongly Disagree 7 6% 113 respondents 13. My child sees a relationship between what is being taught and everyday life. Strongly Agree 56 50% Agree 32 29% Neutral 16 14% Disagree 4 4% Strongly Disagree 3 3% 111 respondents 14. Clear learning expectations are set for my child. Strongly Agree 66 58% Agree 31 27% Neutral 10 9% 4 4% Disagree 2 2% Strongly Disagree 113 respondents

15.	. My child's understanding of what was taught is regularly assessed.		
	Strongly Agree	66 58%	
	Agree	29 26%	
	Neutral	10 9%	
	Disagree	4 4%	
	Strongly Disagree	4 4%	
16.	Our school works to keep instructional time free	113 respondents e from distraction.	
	·		
	Strongly Agree	60 53%	
	Agree	32 28%	
	Neutral	14 12%	
	Disagree	5 4%	
	Strongly Disagree	2 2% 113 respondents	
17. gra	My child's teachers keep me informed regularly ded.	y about my child's progress and how they are being	
	Strongly Agree	62 55%	
	Agree	24 21%	
	Neutral	15 13%	
	Disagree	5 4%	

	Strongly Disagree	6 5%
12	My child's teachers report on my child's progres	112 respondents
10.	my child's teachers report on my child's progres	ss in easy to understand language.
	Strongly Agree	68 60%
	Agree	29 26%
	Neutral	9 8%
	Disagree	6 5%
	Strongly Disagree	1% 113 respondents
19.	Teachers schedule conferences to share stude	
	Strongly Agree	64 57%
	Agree	27 24%
	Neutral	12 11%
	Disagree	3 3%
	Strongly Disagree	7 6% 113 respondents
20.	My child is prepared for success in the next sch	nool year.
	Strongly Agree	65 58%
	Agree	30 27%
	Neutral	6 5%

	Disagree	8 7%	
	Strongly Disagree	4 4% 113 respondents	
21.	Families are encouraged to volunteer.		
	Strongly Agree		73 65%
	Agree	31 27%	
	Neutral	4 4%	
	Disagree	1%	
	Strongly Disagree	4 4% 113 respondents	
22.	Families are given the opportunity to participate		
	Strongly Agree		76 67%
	Agree	30 26%	
	Neutral	3 3%	
	Disagree	2 2%	
	Strongly Disagree	3 3%	
23.	I am well-informed of the school's goals and ac	114 respondents ctivities.	
	Strongly Agree		69 61%
	Agree	29 25%	

	Neutral	12 11%
	Disagree	1%
	Strongly Disagree	3 3% 114 respondents
24.	Our school reports the achievement of school	goals.
	Strongly Agree	66 58%
	Agree	32 28%
	Neutral	12 11%
	Disagree	3 3%
	Strongly Disagree	1% 114 respondents
25. and	Our school provides opportunities for parents to lor the School Advisory Forum (SAF).	be involved through the School Advisory Council (SAC)
	Strongly Agree	78 68%
	Agree	23 20%
	Neutral	11 10%
	Disagree	1%
	Strongly Disagree	1% 114 respondents
26. Cou	The School Improvement Plan (SIP) is regularl	y reviewed and revised through the School Advisory

Strongly Agree 58 51% 26 23% Agree Neutral 27 24% Disagree 1% Strongly Disagree 2 2% 114 respondents 27. Our school communicates information in ways that are easy for families to understand. Strongly Agree 67 59% Agree 34 30% Neutral 10 9% 2 2% Disagree Strongly Disagree 1% 114 respondents 28. Teachers regularly post information online or send home a newsletter. Strongly Agree 70 62% 27 24% Agree Neutral 6 5% 3 3% Disagree Strongly Disagree 7 6% 113 respondents

29	Our school asks far	milies for their ideas	on the hest way to co	mmunicate school-related inforr	nation

Strongly Agree 53 46%

Agree 32 28%

Neutral 16 14%

Disagree 10 9%

Strongly Disagree 3 3%

114 respondents

30. Our school asks for family input when changing rules or policies.

Strongly Agree 48 42%

Agree 29 25%

Neutral 17 15%

Disagree 11 10%

Strongly Disagree 9 8%

G. Additional Information

1. What else would you like to tell us?

Free form text answers are available in the exported CSV report