BCPS PARENT CUSTOMER SURVEY 2024 (English, Spanish, Portuguese and Haitian Creole)

run on 09/19/2024





surveys BCPS PARENT CUSTOMER SURVEY 2024 (English, Spanish, Portuguese a...1

run on 09/19/2024

Custom Survey	1 survey(s) 82 response(s)
---------------	----------------------------

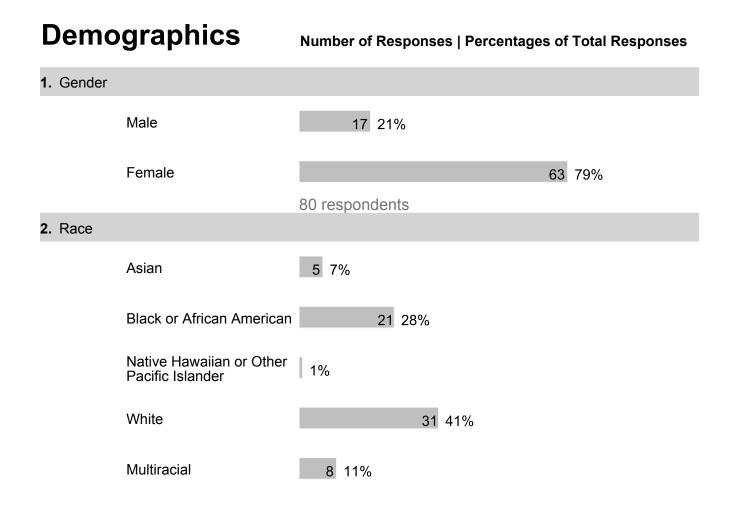
Report Filters		
School: N/A	Race: N/A	Grade: N/A
Gender: N/A	Ethnicity: N/A	Tag: N/A

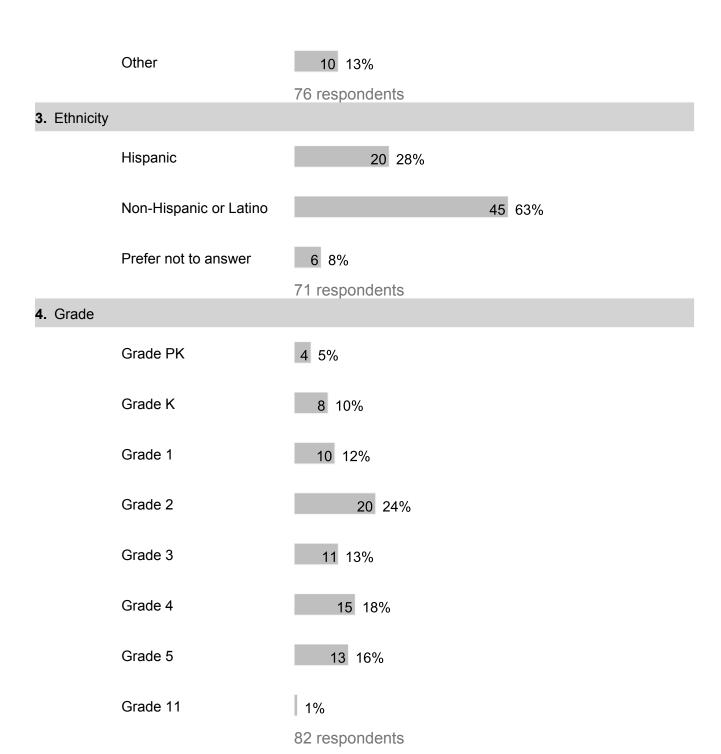


BCPS PARENT CUSTOMER SURVEY 2024 (English, Spanish, Portuguese

Custom Survey 1 survey(s) 82 response(s)

BCPS PARENT CUSTOMER SURVEY 2024 (English, Spanish, Portuguese and Haitian Creole)





B. Safety

1. My child feels safe at school. 40 49% Strongly Agree 34 41% Agree Neutral 5 6% 2 2% Disagree Strongly Disagree 1% 82 respondents 2. My child's school is clean and well-maintained. Strongly Agree 37 45% Agree 32 39% Neutral 7 9% Disagree 5 6% Strongly Disagree 1% 82 respondents 3. I would recommend my child's school to my friends and/or family. Strongly Agree 38 47% Agree 26 32% Neutral 6 7%

	Disagree	7 9%
	Strongly Disagree	4 5% 81 respondents
stu	dent over and over again. It is not bullying v	threaten, spread rumors about, hit, shove or hurt another when 2 students of about the same strength or power argue, re students bullied or cyberbullied your child at school this year?
	Strongly Agree	8 10%
	Agree	12 15%
	Neutral	12 15%
	Disagree	22 27%
	Strongly Disagree	28 34% 82 respondents
5 . <i>i</i>	After my child was bullied, I contacted scho	ool staff.
	Strongly Agree	8 10%
	Agree	12 15%
	Neutral	5 6%
	Disagree	5 6%
	Strongly Disagree	2 2%
	Does Not Apply	50 61%
		82 respondents
6.	After I contacted school staff, the bullying b	ehavior against my child stopped

Strongly Agree 4 5%

Agree 10 12%

Neutral 10 12%

Disagree 2 2%

Strongly Disagree 3 4%

Does Not Apply 52 64%

81 respondents

C. Equity

1. Our school provides an equitable and inclusive environment for students.

Strongly Agree 38 47%

Agree 30 37%

Neutral 11 14%

Strongly Disagree 2 2%

81 respondents

2. Intentionally Left Blank

3 38%

4 50%

1 13%

8 respondents

D. School Support

1. Our school provides sufficient material resources (books, computers, learning materials, etc.) to meet student needs.

Strongly Agree 42 53%

Agree 28 35%

Neutral 7 9%

Disagree 3 4%

80 respondents

2. Our school provides qualified staff members to support student learning.

Strongly Agree 44 54%

Agree 30 37%

Neutral 5 6%

Disagree 1%

Strongly Disagree 1%

81 respondents

3. At school, my child has up-to-date computers and other technology to learn.

Strongly Agree 32 40%

Agree 39 49%

Neutral 7 9%

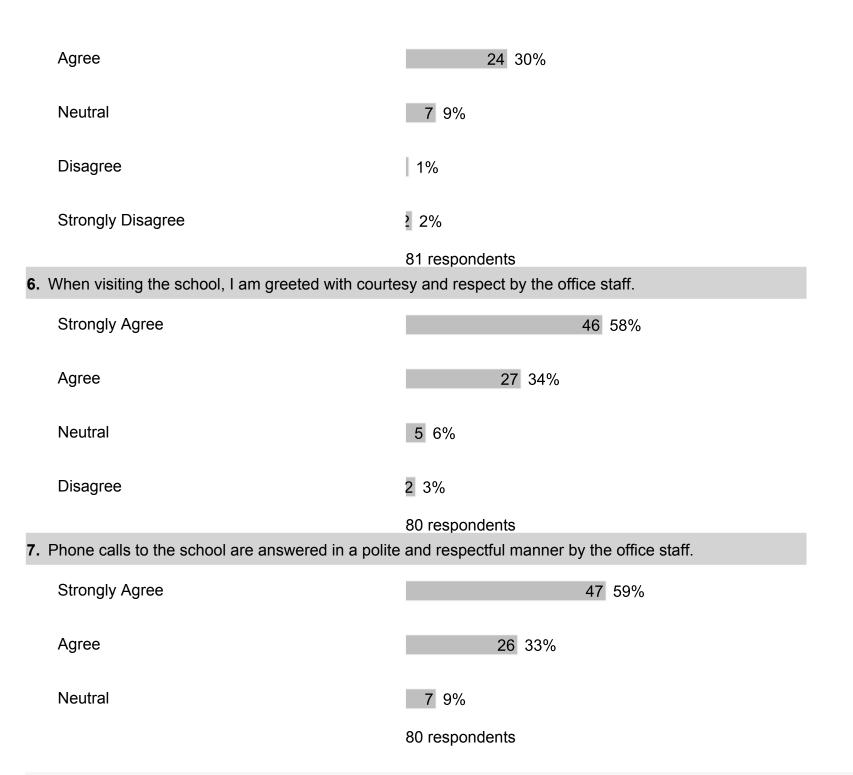
Disagree	2 3%
•	

80 respondents

E. Wellness Support

1. If my child has a problem, they know who they can go to for help. Strongly Agree 30 38% 36 45% Agree Neutral 10 13% Disagree 1% 3 4% Strongly Disagree 80 respondents 2. My child likes going to school. Strongly Agree 40 49% Agree 30 37% Neutral 7 9% 3 4% Disagree Strongly Disagree 1% 81 respondents

3. I would recommend my child's school to my friend	ls and/or family.
Strongly Agree	42 52%
Agree	28 35%
Neutral	7 9%
Disagree	3 4%
Strongly Disagree	1%
	81 respondents
4. Our school treats students with value, respect and	d compassion.
Strongly Agree	43 53%
Agree	33 41%
Neutral	3 4%
Disagree	1%
Strongly Disagree	1%
	81 respondents
5. The office staff is helpful and made me feel valued	d as a parent/guardian.
Strongly Agree	47 58%



8. At our school, the following programs/services are available (check all that apply):

Counseling 45 62% 3 4% College and/or Career Planning **Family Counseling** 14 19% **Athletics** 19 26% Pro-Social Clubs (e.g., Choose Peace, 16 22% SAVE Promise) Performing Arts 20 27% Mentoring 19 26% Academics/Social Clubs (e.g., SGA, 35 48% Debate, NHS, First Priority, etc.) Peer Counseling/Peer Mediation 6 8% **ROTC** 1% Before and/or After School Child Care 65 89% Tutoring (e.g., push-in, pull-out, etc.) 30 41%

Extended Learning Opportunities (ELO) 27 37%

Other 11 15%

73 respondents

9. At our school, my child participates in the following programs/services (check all that apply):

Counseling 3 6%

Family Counseling 1 2%

Athletics 5 10%

Pro-Social Clubs (e.g., Choose Peace, SAVE Promise) 4 8%

Performing Arts 8 15%

Mentoring 2 4%

Academics/Social Clubs (e.g., SGA, Debate, NHS, First Priority etc.) 17 33%

Peer Counseling/Peer Mediation 1 2%

Before and/or After School Child Care 18 35%

Tutoring (e.g., push-in, pull-out, etc.) 8 15%

Extended Learning Opportunities (ELO) 10 19%

Other 13 25%

52 respondents

10. At our school, these are the following programs/services that my child values most or would value if they were available (check all that apply):

Counseling 4 7%

Family Counseling 1 2%

Athletics 20 36%

Pro-Social Clubs (e.g., Choose Peace, SAVE Promise) 10 18%

Performing Arts 18 32%

Mentoring 6 11%

Academics/Social Clubs (e.g., SGA Debate, NHS, First Priority, etc.) 16 29%

Peer Counseling/Peer Mediation 6 11%

	Before and/or After School Child Care	14 25%
	Tutoring (e.g., push-in, pull-out, etc.)	8 14%
	Extended Learning Opportunities (ELO)) 5 9%
	Other	10 18%
		56 respondents
1.	Our school has a family resource center and/or a	
	Strongly Agree	19 25%
	Agree	20 26%
	Neutral	33 43%
	Disagree	4 5%
	Strongly Disagree	1%
		77 respondents

F. Accountability

1. The principal is a positive educational leader at the school.

Strongly Agree 41 51%

Agree 28 35%

Neutral 10 12%

Disagree 1%

Strongly Disagree 1%

81 respondents

2. The assistant principal(s) is a positive educational leader at the school.

Strongly Agree 38 47%

Agree 28 35%

Neutral 11 14%

Disagree 2 2%

Strongly Disagree 2 2%

81 respondents

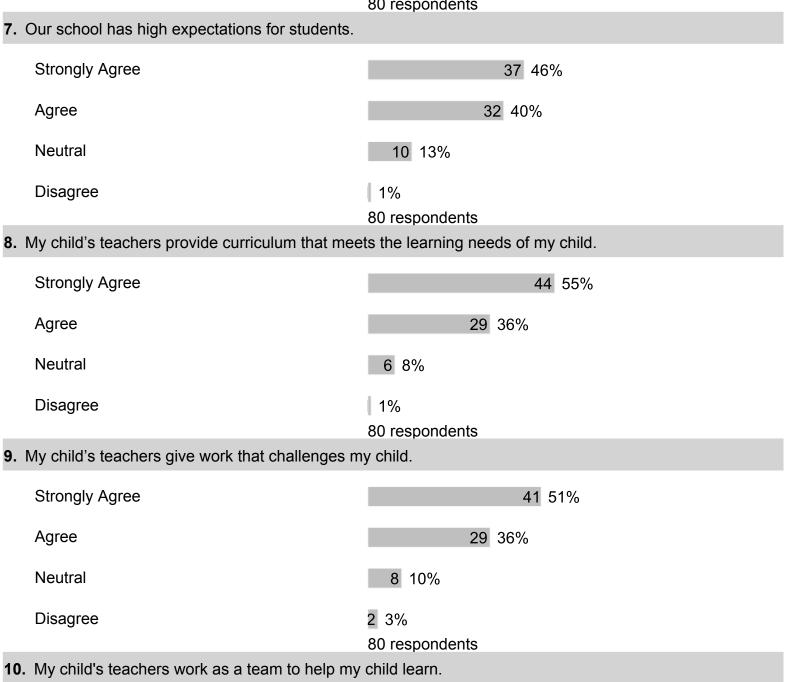
3. Our school's administration provides strong instructional leadership.

Strongly Agree 34 43%

Agree 32 40%

Neutral 13 16%

Strongly Disagree 1% 80 respondents 4. Our school has established goals and a plan for improving student learning. Strongly Agree 34 42% 33 41% Agree Neutral 13 16% Strongly Disagree 1% 81 respondents 5. Our school meets my expectations to prepare my child well for the next level of study. Strongly Agree 36 45% Agree 36 45% Neutral 4 5% Disagree 3 4% Strongly Disagree 1% 80 respondents 6. Our school shares responsibility for student learning with its staff, parents and community members. Strongly Agree 34 43% Agree 38 48% Neutral 9% Strongly Disagree 1%



Powered by AdvancED eProve

Strongly Agree

47 58%

	Agree	25 31%
	Neutral	7 9%
	Disagree	1%
	Strongly Disagree	1% 81 respondents
11.	My child's teachers use a variety of teaching st	rategies.
	Strongly Agree	46 57%
	Agree	24 30%
	Neutral	10 12%
	Strongly Disagree	1% 81 respondents
12.	My child's teachers adjust the instruction to me	et my child's learning needs.
	Strongly Agree	40 49%
	Agree	26 32%
	Neutral	12 15%
	Disagree	1%
	Strongly Disagree	2 2%81 respondents
13.	My child sees a relationship between what is b	
	Strongly Agree	32 40%

	Agree	33 41%
	Neutral	13 16%
	Disagree	2 2%
	Strongly Disagree	1% 81 respondents
14.	Clear learning expectations are set for my child	i.
	Strongly Agree	39 48%
	Agree	33 41%
	Neutral	5 6%
	Disagree	3 4%
	Strongly Disagree	1%
15.	My child's understanding of what was taught is	81 respondents regularly assessed.
	Strongly Agree	34 43%
	Agree	39 49%
	Neutral	6 8%
	Disagree	1%
16.	Our school works to keep instructional time free	80 respondents e from distraction.
	Strongly Agree	28 35%

	Agree	41 51%
	Neutral	11 14%
	Disagree	1%
		81 respondents
	My child's teachers keep me informed regularly ded.	about my child's progress and how they are being
	Strongly Agree	44 54%
	Agree	27 33%
	Neutral	6 7%
	Disagree	2 2%
	Strongly Disagree	2 2%
18.	My child's teachers report on my child's progre	81 respondents ss in easy to understand language.
	m, ama a common approximate program	
	Strongly Agree	42 52%
	Agree	32 40%
	Neutral	4 5%
	Disagree	2 2%
	Strongly Disagree	1%
		81 respondents
19.	Teachers schedule conferences to share stude	ent learning progress with families.
	Strongly Agree	42 53%

Powered by AdvancED eProve

	Agree	27 34%
	Neutral	4 5%
	Disagree	6 8%
	Strongly Disagree	1% 80 respondents
20.	My child is prepared for success in the next scl	nool year.
	Strongly Agree	40 50%
	Agree	30 38%
	Neutral	8 10%
	Strongly Disagree	2 3% 80 respondents
21.	Families are encouraged to volunteer.	
	Strongly Agree	40 49%
	Agree	28 35%
	Neutral	11 14%
	Disagree	2 2%
22.	Families are given the opportunity to participate	81 respondents
	Strongly Agree	40 49%
	Agree	33 41%

	Neutral	7 9%
	Disagree	1% 81 respondents
23.	I am well-informed of the school's goals and ad	
	Strongly Agree	36 44%
	Agree	36 44%
	Neutral	7 9%
	Disagree	1%
	Strongly Disagree	1% 81 respondents
24.	Our school reports the achievement of school	goals.
	Strongly Agree	29 36%
	Agree	38 47%
	Neutral	12 15%
	Disagree	1%
	Strongly Disagree	1% 81 respondents
25 . and	Our school provides opportunities for parents t /or the School Advisory Forum (SAF).	o be involved through the School Advisory Council (SAC)
	Strongly Agree	38 48%
	Agree	32 41%

	Neutral	8 10%
	Strongly Disagree	1% 79 respondents
26. Cοι	The School Improvement Plan (SIP) is regularl uncil (SAC).	y reviewed and revised through the School Advisory
	Strongly Agree	27 35%
	Agree	23 29%
	Neutral	26 33%
	Strongly Disagree	2 3% 78 respondents
27.	Our school communicates information in ways	
	Strongly Agree	42 53%
	Agree	31 39%
	Neutral	4 5%
	Disagree	2 3%
	Strongly Disagree	1% 80 respondents
28.	Teachers regularly post information online or s	
	Strongly Agree	47 59%
	Agree	23 29%
	Neutral	6 8%

3 4% Disagree Strongly Disagree 1% 80 respondents 29. Our school asks families for their ideas on the best way to communicate school-related information. Strongly Agree 28 35% Agree 26 33% Neutral 21 26% 2 3% Disagree Strongly Disagree 3 4% 80 respondents 30. Our school asks for family input when changing rules or policies. Strongly Agree 23 28% Agree 32 40% Neutral 17 21% Disagree 5 6% Strongly Disagree 4 5% 81 respondents

G. Additional Information

1. What else would you like to tell us?

Free form text answers are available in the exported CSV report