BCPS PARENT CUSTOMER SURVEY 2024 (English, Spanish, Portuguese and Haitian Creole)

run on 09/13/2024



surveys BCPS PARENT CUSTOMER SURVEY 2024 (English, Spanish, Portuguese a...¹

run on 09/13/2024

 Custom Survey
 1 survey(s) 182 response(s)

 Report Filters
 School:
 Race:
 Grade:

 N/A
 N/A
 School:
 Tag:

 N/A
 N/A
 Tag:

 N/A
 N/A
 N/A

Powered by AdvancED eProve 1. BCPS PARENT CUSTOMER SURVEY 2024 (English, Spanish, Portuguese and Haitian Creole)

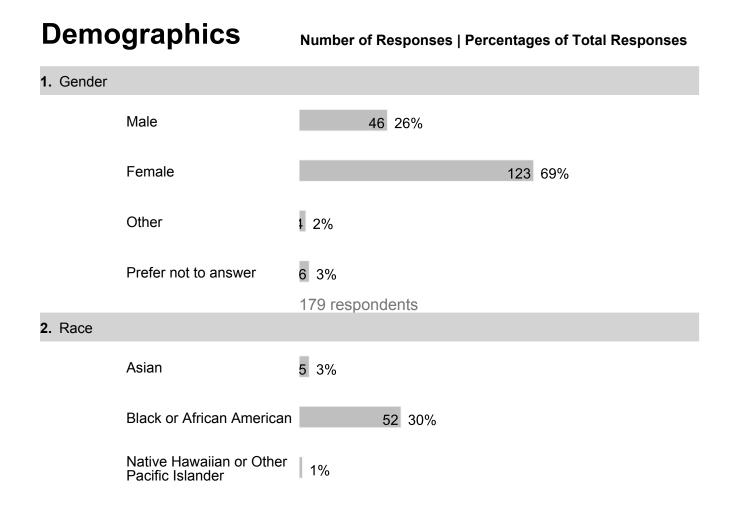


BCPS PARENT CUSTOMER SURVEY 2024 (English, Spanish, Portuguese run on 09/13/2024

Custom Survey

1 survey(s) 182 response(s)

BCPS PARENT CUSTOMER SURVEY 2024 (English, Spanish, Portuguese and Haitian Creole)



	White	78 45%
	Multiracial	17 10%
	Other	19 11% 172 respondents
3. Ethnicity		
	Hispanic	50 32%
	Non-Hispanic or Latino	90 57%
	Prefer not to answer	18 11% 158 respondents
4. Grade		
	Grade 1	1%
	Grade 8	1%
	Grade 9	61 34%
	Grade 10	35 20%
	Grade 11	42 24%
	Grade 12	38 21% 178 respondents

B. Safety

1. My child feels safe at school.

	Strongly Agree	22 12%
	Agree	77 44%
	Neutral	50 28%
	Disagree	20 11%
	Strongly Disagree	8 5% 177 respondents
2.	My child's school is clean and well-maintair	ned.
	Strongly Agree	23 13%
	Agree	62 35%
	Neutral	43 24%
	Disagree	29 16%
	Strongly Disagree	21 12% 178 respondents
3.	I would recommend my child's school to my	
	Strongly Agree	29 16%
	Agree	66 37%
	Neutral	49 27%

Disagree	18 10%
Strongly Disagree	17 9%
	179 respondents

4. Bullying is when 1 or more students tease, threaten, spread rumors about, hit, shove or hurt another student over and over again. It is not bullying when 2 students of about the same strength or power argue, fight or tease each other in a friendly way. Have students bullied or cyberbullied your child at school this year?

Strongly Agree	8 5%	
Agree	35 20%	
Neutral	43 24%	
Disagree	42 24%	
Strongly Disagree	49 28% 177 respondents	
5. After my child was bullied, I contacted school staff.		
Strongly Agree	5 3%	
Agree	17 10%	
Neutral	24 14%	
Disagree	13 7%	
Strongly Disagree	5 3%	
Does Not Apply	110 63% 174 respondents	
6. After I contacted school staff, the bullying behavior against my child stopped.		

Strongly Agree	3 2%
Agree	15 9%
Neutral	29 17%
Disagree	6 3%
Strongly Disagree	1 2%
Does Not Apply	115 67%
	172 respondents

C. Equity

1. Our school provides an equitable and inclusive environment for students.

Strongly Agree	24 14%
Agree	78 44%
Neutral	53 30%
Disagree	18 10%
Strongly Disagree	1 2% 177 respondents
2. Intentionally Left Blank	
	2 7%
	7 23%
	15 50%
	2 7%
	4 13% 30 respondents

D. School Support

1. Our school provides sufficient material resources (books, computers, learning materials, etc.) to meet student needs.

	Strongly Agree	27 15%
	Agree	76 43%
	Neutral	43 24%
	Disagree	22 12%
	Strongly Disagree	9 5% 177 respondents
2.	Our school provides qualified staff membe	rs to support student learning.
	Strongly Agree	35 20%
	Agree	74 42%
	Agree Neutral	74 42% 38 21%
	-	
	Neutral	38 21% 18 10% 13 7%
3.	Neutral Disagree	38 21% 18 10% 13 7% 178 respondents
3.	Neutral Disagree Strongly Disagree	38 21% 18 10% 13 7% 178 respondents

Neutral	44 25%
Disagree	15 8%
Strongly Disagree	10 6% 177 respondents

E. Wellness Support

1. If my child has a problem, they know who they can go to for help.		
Strongly Agree	34 19%	
Agree	77 44%	
Neutral	33 19%	
Disagree	19 11%	
Strongly Disagree	14 8%	
	177 respondents	
2. My child likes going to school.		
Strongly Agree	35 20%	
Agree	65 37%	
Neutral	39 22%	
Disagree	24 14%	
Strongly Disagree	14 8%	
	177 respondents	

3. I would recommend my child's school to my friends and/or family.		
Strongly Agree	36 20%	
Agree	66 37%	
Neutral	46 26%	
Disagree	11 6%	
Strongly Disagree	18 10%	
	177 respondents	
4. Our school treats students with value, respect and compassion.		
Strongly Agree	31 18%	
Agree	73 41%	
Neutral	46 26%	
Disagree	15 9%	
Strongly Disagree	11 6%	
	176 respondents	
5. The office staff is helpful and made me feel valued as a parent/guardian.		
Strongly Agree	27 15%	

	Agree	80 45%
	Neutral	37 21%
	Disagree	21 12%
	Strongly Disagree	13 7%
		178 respondents
6.	When visiting the school, I am greeted with courte	sy and respect by the office staff.
	Strongly Agree	33 19%
	Agree	71 40%
	Neutral	49 28%
	Disagree	16 9%
	Strongly Disagree	9 5%
_		178 respondents
7.	Phone calls to the school are answered in a polite	and respectful manner by the office staff.
	Strongly Agree	32 18%
	Agree	75 43%

Neutral	40 23%
Disagree	19 11%
Strongly Disagree	10 6%
	176 respondents
8. At our school, the following programs/services are	available (check all that apply):
Counseling	117 72%
College and/or Career Planning	117 72%
Family Counseling	55 34%
Athletics	136 83%
Pro-Social Clubs (e.g., Choose Peace, SAVE Promise)	86 53%
Performing Arts	104 64%
Mentoring	68 42%
Academics/Social Clubs (e.g., SGA, Debate, NHS, First Priority, etc.)	114 70%
Peer Counseling/Peer Mediation	62 38%

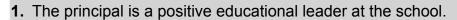
	ROTC		93 57%
	Before and/or After School Child Care	18 11%	
	Tutoring (e.g., push-in, pull-out, etc.)		99 61%
	Extended Learning Opportunities (ELO)	60 37%	
	Other	9 6%	
		163 respondents	
9. At our sch	nool, my child participates in the following	g programs/services (che	eck all that apply):
	Counseling	21 14%	
	College and/or Career Planning	37 26%	
	Family Counseling	5 3%	
	Athletics	67 4	46%
	Pro-Social Clubs (e.g., Choose Peace, SAVE Promise)	13 9%	
	Performing Arts	24 17%	

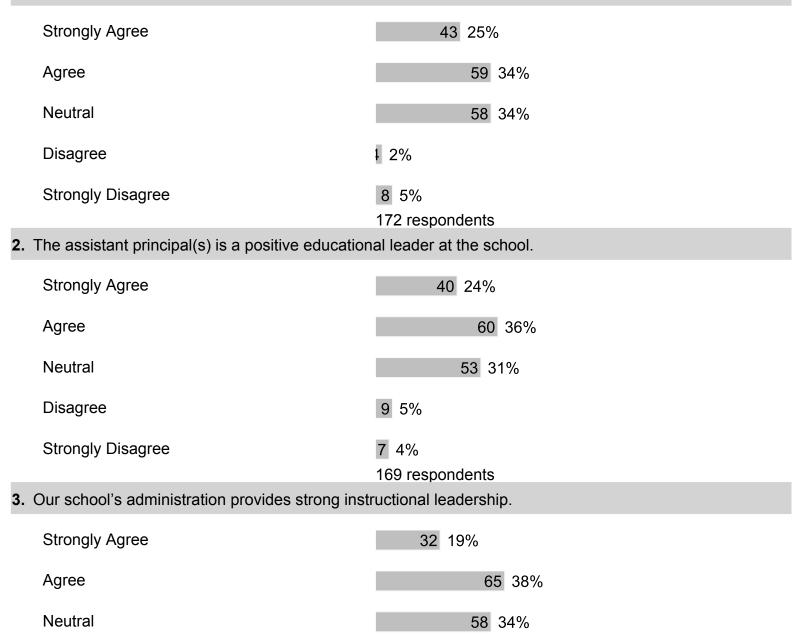
	Mentoring	14 10%
	Academics/Social Clubs (e.g., SGA, Debate, NHS, First Priority etc.)	57 39%
	Peer Counseling/Peer Mediation	12 8%
	ROTC	14 10%
	Before and/or After School Child Care	3 2%
	Tutoring (e.g., push-in, pull-out, etc.)	37 26%
	Extended Learning Opportunities (ELO)	17 12%
	Other	15 10%
		145 respondents
I0. At our so were availab	chool, these are the following programs/s le (check all that apply):	services that my child values most or would value if they
	Counseling	42 33%
	College and/or Career Planning	41 32%
	Family Counseling	12 9%

A	thletics	58	45%
Pi Sz	ro-Social Clubs (e.g., Choose Peace, AVE Promise)	16 12%	
P	erforming Arts	30 23%	
М	lentoring	27 21%	
A D	cademics/Social Clubs (e.g., SGA ebate, NHS, First Priority, etc.)	39 30%	
P	eer Counseling/Peer Mediation	19 15%	
R	ОТС	9 7%	
B	efore and/or After School Child Care	9 7%	
Т	utoring (e.g., push-in, pull-out, etc.)	38 29%	
E	xtended Learning Opportunities (ELO)	24 19%	
0	ther	16 12%	
		129 respondents	
11. Our school	has a family resource center and/or a	staff member assigned	d to work with families.

Strongly Agree	18 11%
Agree	33 20%
Neutral	94 56%
Disagree	12 7%
Strongly Disagree	11 7%
	168 respondents

F. Accountability





	Disagree	6 4%
	Strongly Disagree	10 6% 171 respondents
4.	Our school has established goals and a plan for	
	Strongly Agree	30 17%
	Agree	65 38%
	Neutral	57 33%
	Disagree	12 7%
	Strongly Disagree	8 5% 172 respondents
5.	Our school meets my expectations to prepare m	y child well for the next level of study.
	Strongly Agree	34 20%
	Agree	63 37%
	Neutral	37 22%
	Disagree	26 15%
	Strongly Disagree	11 6% 171 respondents
6.	Our school shares responsibility for student lear	ning with its staff, parents and community members.
	Strongly Agree	26 15%
	Agree	74 43%

Neutral	49 29%	
Disagree	17 10%	
Strongly Disagree	5 3% 171 respondents	
7. Our school has high expectations for students		
Strongly Agree	33 19%	
Agree	72 42%	
Neutral	42 25%	
Disagree	14 8%	
Strongly Disagree	10 6% 171 respondents	
8. My child's teachers provide curriculum that me	eets the learning needs of my child.	
Strongly Agree	31 18%	
Agree	79 46%	
Neutral	35 20%	
Disagree	15 9%	
Strongly Disagree	13 8% 173 respondents	
9. My child's teachers give work that challenges my child.		
Strongly Agree	31 18%	

Agree	82 48%
Neutral	34 20%
Disagree	13 8%
Strongly Disagree	10 6% 170 respondents
10. My child's teachers work as a team to help n	
Strongly Agree	26 15%
Agree	67 39%
Neutral	44 26%
Disagree	22 13%
Strongly Disagree	13 8% 172 respondents
11. My child's teachers use a variety of teaching	
Strongly Agree	27 16%
Agree	70 41%
Neutral	54 32%
Disagree	10 6%
Strongly Disagree	10 6% 171 respondents
12. My child's teachers adjust the instruction to r	

	Strongly Agree	26 15%
	Agree	47 27%
	Neutral	66 39%
	Disagree	23 13%
	Strongly Disagree	9 5% 171 respondents
13.	My child sees a relationship between what is b	
	Strongly Agree	22 13%
	Agree	70 41%
	Neutral	48 28%
	Disagree	19 11%
	Strongly Disagree	12 7% 171 respondents
14.	Clear learning expectations are set for my child	
	Strongly Agree	24 14%
	Agree	85 49%
	Neutral	35 20%

21 12%

173 respondents

8 5%

Disagree

Strongly Disagree

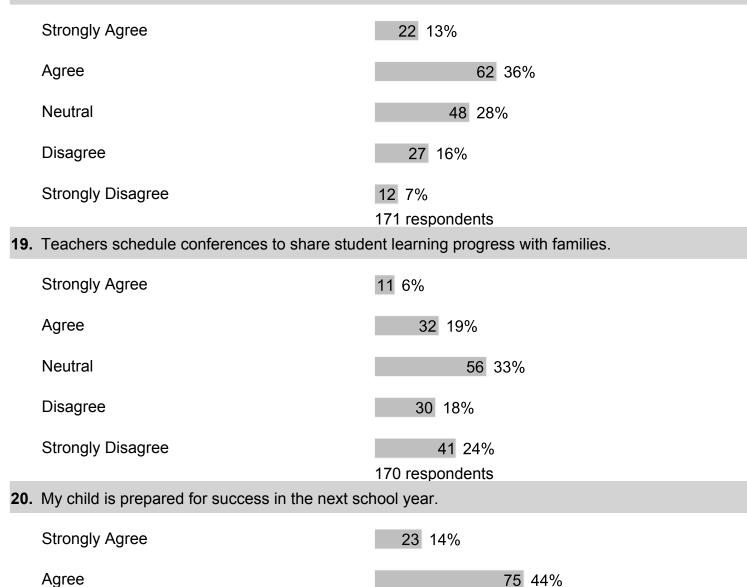
15.	. My child's understanding of what was taught is regularly assessed.	
	Strongly Agree	22 13%
	Agree	95 55%
	Neutral	35 20%
	Disagree	13 8%
	Strongly Disagree	7 4%172 respondents
16.	Our school works to keep instructional time free	
	Strongly Agree	25 15%
	Agree	65 38%
	Neutral	58 34%
	Disagree	13 8%
	Strongly Disagree	10 6% 171 respondents
17. My child's teachers keep me informed regularly about my child's progress and how they are being graded.		
	Strongly Agree	19 11%
	Agree	48 28%
	Neutral	44 26%
	Disagree	32 19%

Strongly Disagree

27 16%

170 respondents

18. My child's teachers report on my child's progress in easy to understand language.

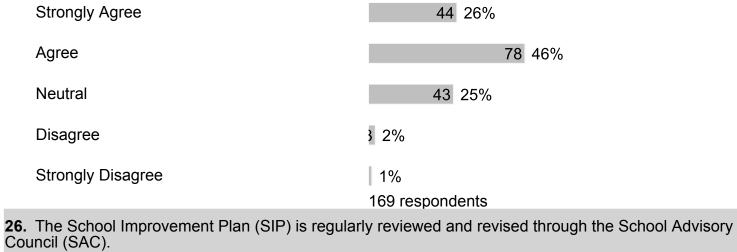


Neutral

40 24%

	Disagree	16 9%
	Strongly Disagree	15 9% 169 respondents
21.	Families are encouraged to volunteer.	
	Strongly Agree	39 23%
	Agree	86 50%
	Neutral	33 19%
	Disagree	6 4%
	Strongly Disagree	7 4% 171 respondents
22.	Families are given the opportunity to participat	e on school committees.
	Strongly Agree	38 22%
	Agree	90 53%
	Neutral	31 18%
	Disagree	7 4%
	Strongly Disagree	5 3% 171 respondents
23.	I am well-informed of the school's goals and a	
	Strongly Agree	30 18%
	Agree	77 46%

	Neutral	40 24%
	Disagree	13 8%
	Strongly Disagree	8 5% 168 respondents
24.	Our school reports the achievement of school	
	Strongly Agree	29 17%
	Agree	71 42%
	Neutral	54 32%
	Disagree	9 5%
	Strongly Disagree	7 4% 170 respondents
25. and	Our school provides opportunities for parents t d/or the School Advisory Forum (SAF).	to be involved through the School Advisory Council (SAC)



	Strongly Agree	24 14%
	Agree	69 41%
	Neutral	71 42%
	Disagree	1 2%
	Strongly Disagree	1% 170 respondents
27.	Our school communicates information in ways	
	Strongly Agree	36 21%
	Agree	86 51%
	Neutral	34 20%
	Disagree	8 5%
	Strongly Disagree	1 2%
28.	Teachers regularly post information online or s	168 respondents send home a newsletter.
	Strongly Agree	25 15%
	Agree	46 27%
	Neutral	50 30%
	Disagree	24 14%
	Strongly Disagree	2414%169 respondents

29. Our school asks families for their ideas on the best way to communicate school-related information.

	Strongly Agree	22 13%
	Agree	50 29%
	Neutral	60 35%
	Disagree	19 11%
	Strongly Disagree	19 11% 170 respondents
30.	Our school asks for family input when changing rules or policies.	
	Strongly Agree	22 13%
	Agree	48 28%
	Neutral	53 31%
	Disagree	25 15%
	Strongly Disagree	21 12% 169 respondents

G. Additional Information

1. What else would you like to tell us?

Free form text answers are available in the exported CSV report