BCPS STUDENT (Grades 6-12) CUSTOMER SURVEY 2024

run on 09/16/2024





surveys BCPS STUDENT (Grades 6-12) CUSTOMER SURVEY 2024

run on 09/16/2024

Custom Survey 1 survey(s) 325 response(s)

Report Filters Race: Grade: School: N/A N/A N/A Ethnicity: N/A Tag: N/A Gender: N/A




BCPS STUDENT (Grades 6-12) CUSTOMER SURVEY 2024

run on 09/16/2024

Custom Survey 1 survey(s) 325 response(s)

BCPS STUDENT (Grades 6-12) CUSTOMER SURVEY 2024



68 22% White 21 7% Multiracial Other 121 39% 307 respondents 3. Ethnicity Hispanic 194 62% 77 25% Non-Hispanic or Latino 40 13% Prefer not to answer 311 respondents 4. Grade 116 36% Grade 6 88 27% Grade 7 121 37% Grade 8 325 respondents

C. Safety

| 1. | 1. I feel safe at my school. | | |
|-----------|--|--------------------------|--|
| | Strongly Agree | 34 10% | |
| | Agree | 98 30% | |
| | Neutral | 136 42% | |
| | Disagree | 41 13% | |
| | Strongly Disagree | 16 5% 325 respondents | |
| 2. | 2. I feel safe getting to and from my school. | | |
| | Strongly Agree | 57 18% | |
| | Agree | 131 40% | |
| | Neutral | 106 33% | |
| | Disagree | 21 6% | |
| | Strongly Disagree | 0 3% 325 respondents | |
| 3. sch | 3. *Note: Remember, this survey is anonymous, please report any bullying concerns to a trusted adult at your school. The next 10 questions ask about bullying. Bullying is when 1 or more students tease, threaten, spread | | |

74 23%

Yes

^{3.} *Note: Remember, this survey is anonymous, please report any bullying concerns to a trusted adult at your school. The next 10 questions ask about bullying. Bullying is when 1 or more students tease, threaten, spread rumors about, hit, shove, or hurt another student over and over again. It is not bullying when 2 students of about the same strength or power argue, fight or tease each other in a friendly way. During the past 12 months, have you ever been bullied on school property?

251 77%

325 respondents

4. The primary location on school property where I was bullied during the last 12 months was:

On the school bus

3 2%

In the classroom

34 10%

In the cafeteria

1%

In the hallway

15 5%

In the restroom

3 2%

Other school area

2 4%

Does not apply to me

248 76%

325 respondents

5. During the past 12 months, have you ever been electronically bullied? (Count being bullied through texting, Instagram, TikTok, Snapchat or other social media.)

Yes

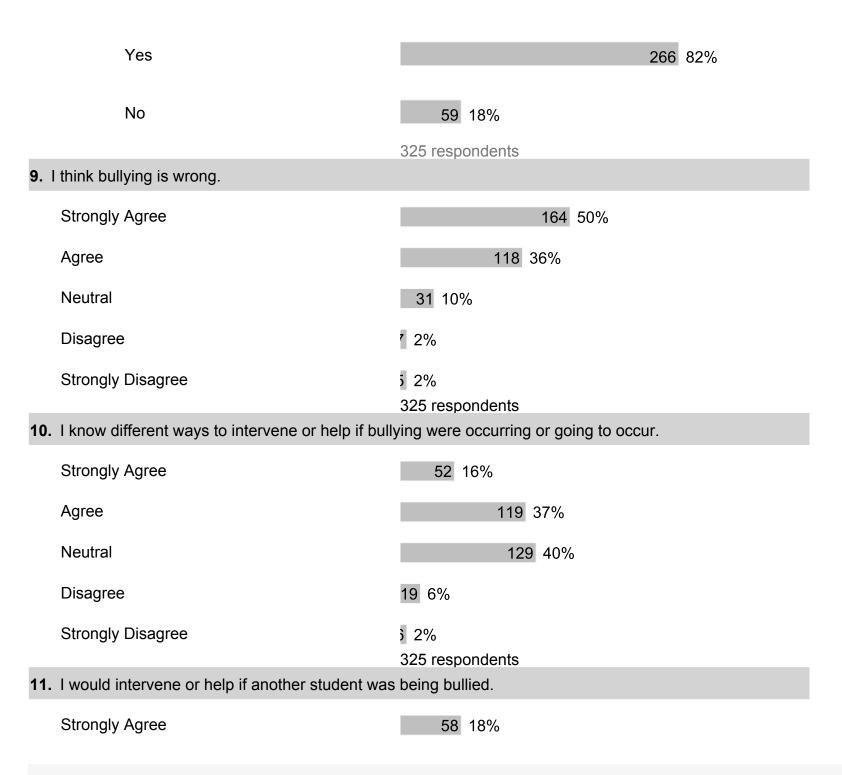
42 13%

No

283 87%

325 respondents

| 6. | After I was bullied, I: | |
|----|--|--|
| | Told an adult at school | 25 8% |
| | Told a parent | 20 6% |
| | Told a friend | 15 5% |
| | Told someone else | 5 2% |
| | Did not tell anyone | 24 7% |
| | Doesn't apply to me | 236 73% |
| _ | After I fold an end If of endough about he class to IP and | 325 respondents |
| 1. | After I told an adult at school about being bullied, | the bullying: |
| | Stopped | 34 10% |
| | Got worse | 2 4% |
| | Stayed the same | 28 9% |
| | Doesn't apply to me | 251 77% |
| | | 325 respondents |
| 8. | A teacher or another adult at school taught our cl | ass about what bullying is this school year. |



Agree

106 33%

Neutral

125 38%

Disagree

25 8%

Strongly Disagree

1 3%

325 respondents

12. What can adults do to help stop bullying at school?

Supervise the school better

58 18%

Start a student patrol program

30 9%

Make punishment for bullying more harsh

85 26%

Intervene more when they see bullying or disrespect

41 13%

Talk/teach about bully prevention and/ or intervention in class

42 13%

Help students work together and make friends


31 10%

Teach and celebrate kindness and respect more

38 12%

325 respondents

13. During the past 30 days, how many days did you carry a weapon such as a gun, knife or club on school property?



325 respondents

14. During the past 30 days, how many times have you been threatened by another student at school?

0 times 248 76%

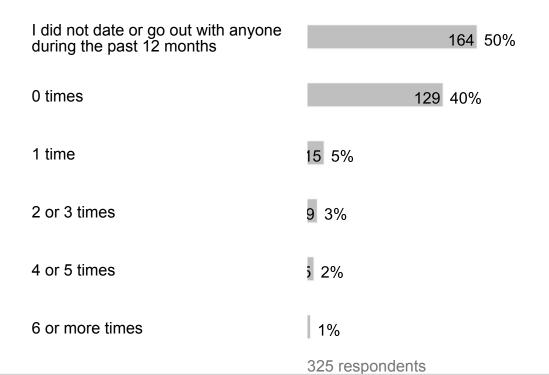
10 or 11 times 1%
12 or more times 1 3%

325 respondents

15. During the past 12 months, how many times were you in a physical fight on school property?

| 0 times | | 260 80% |
|------------------|-----------------|---------|
| 1 time | 30 9% | |
| 2 or 3 times | 19 6% | |
| 4 or 5 times | 5 2% | |
| 6 or 7 times | 3 2% | |
| 8 or 9 times | 0% | |
| 10 or 11 times | 1% | |
| 12 or more times | 1% | |
| | 325 respondents | |

16. During the past 12 months, how many times did someone you were dating or going out with physically hurt you on purpose? (Count such things are being hit, slammed into something or injured with an object or weapon.)



17. During the past 30 days, how many days did you have at least one drink of alcohol? (Alcohol includes drinking beer, wine, flavored alcoholic beverages and liquor such as rum, gin, vodka, whiskey, etc.) For the purpose of this question, drinking alcohol does not include drinking a few sips of wine for religious purposes.

| 0 days | | 296 91% |
|---------------|------|---------|
| 1 or 2 days | 3 4% | |
| 3 or 5 days | 0% | |
| 6 to 9 days | 3 2% | |
| 10 to 19 days | 1% | |

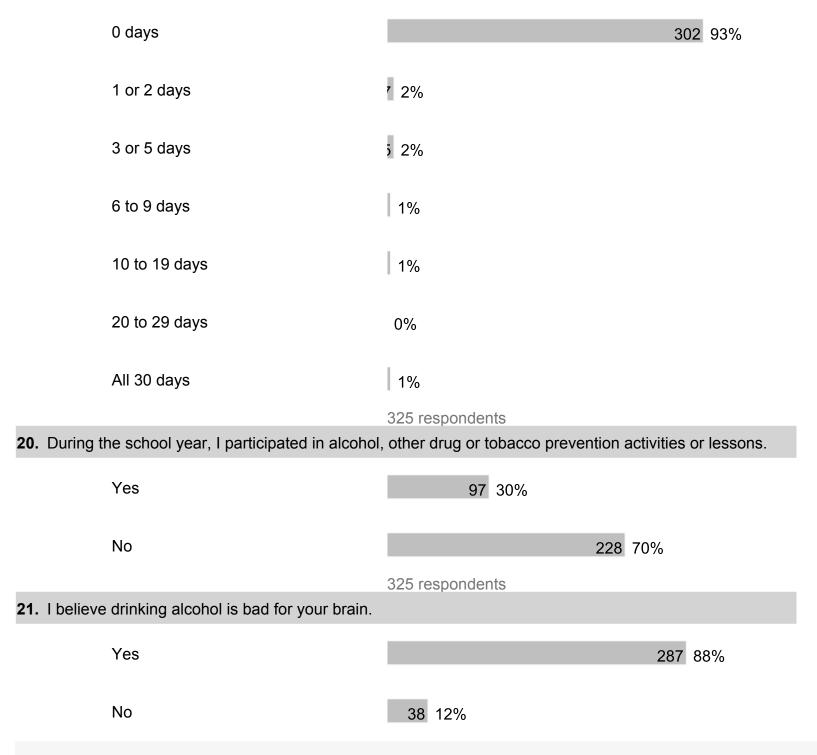
20 to 29 days 1%
All 30 days 0%

325 respondents

18. During the past 30 days, how many days did you use an electronic vapor product? (Electronic vapor products include JUUL, SMOK, Suorin, Vuse, blu e-cigarettes, vapes, vape pens, e-cigars, e-hookahs, hookah pens, mods, etc.)

| 0 days | | 302 | 93% |
|---------------|-----------------|-----|-----|
| 1 or 2 days | 7 2% | | |
| 3 or 5 days | 1% | | |
| 6 to 9 days | 1% | | |
| 10 to 19 days | 1% | | |
| 20 to 29 days | 1% | | |
| All 30 days | 1% | | |
| | 325 respondents | | |

^{19.} During the past 30 days, how many days did you use marijuana (also called pot or weed)? Do not count CBD-only or hemp products, which come from the same plant as marijuana, but do not cause a high when used alone.



22. In your opinion, what percentage of Broward County students in grades 6 - 12 choose not to drink alcohol?



75% 63 19%

Over 80% 55 17%

325 respondents

23. I believe using drugs are bad for your health.

Yes 302 93%

No 23 7%

325 respondents

24. At what age is a human brain fully developed?

15 20 6%

18 62 19%

25 243 75%

325 respondents

25. My school is clean and well-maintained.

Strongly Agree 17 5%

Agree 54 17%

Neutral 117 36%

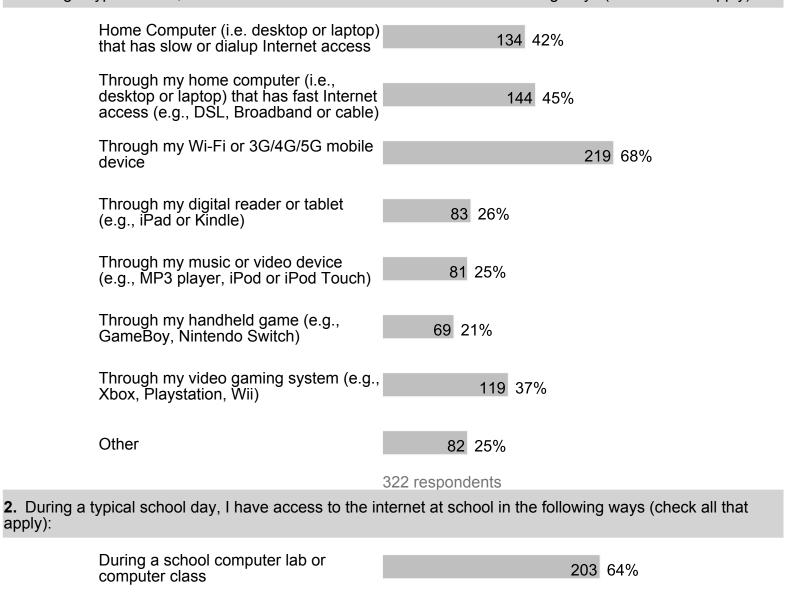
Disagree 67 21%

Strongly Disagree 70 22%

325 respondents

D. Equity

1. During a typical week, I have access to the internet at home in the following ways (check all that apply):



apply):

During an academic class other than computer lab or computer class such as English or Math class

Through school library computers

Through my own laptop that I bring to school

Through my own tablet computer (such as an iPad) that I bring to school

Through my Wi - Fi or 3G/4G/5G mobile device that I bring to school

Other

64 20%

319 respondents

E. School Support

1. My school provides sufficient material resources (books, supplies, technology, etc.) to meet my needs.

Strongly Agree 34 11%

Agree 135 42%

Neutral 125 39%

Disagree 18 6%

Strongly Disagree 1 3%

323 respondents

2. I would recommend my school to my friends.

Strongly Agree 40 12%

Agree 83 26%

Neutral 107 33%

Disagree 50 15%

Strongly Disagree 44 14%

324 respondents

F. Wellness Support

1. If I have a problem, I know who I can go to for help. 48 15% Strongly Agree 154 48% Agree Neutral 82 25% Disagree 24 7% Strongly Disagree 15 5% 323 respondents 2. In my school, students treat adults with respect. 16 5% Strongly Agree 65 20% Agree Neutral 132 41% Disagree 60 19% Strongly Disagree 50 15% 323 respondents

| 3. In my school, adults treat students with respect. | | |
|--|--|-----------------|
| | Strongly Agree | 48 15% |
| | Agree | 117 36% |
| | Neutral | 113 35% |
| | Disagree | 24 7% |
| | Strongly Disagree | 22 7% |
| | | 324 respondents |
| ١. | In my school, students treat each other with respe | ct. |
| | Strongly Agree | 4 4% |
| | Agree | 56 17% |
| | Neutral | 142 44% |
| | Disagree | 62 19% |
| | Strongly Disagree | 50 15% |
| | | 324 respondents |
| . My school provides me the support that I need. | | |
| | Strongly Agree | 30 9% |

Agree 120 38%

Neutral 122 38%

Disagree 27 8%

Strongly Disagree 19 6%

318 respondents

6. At my school, the following programs/services are available (check all that apply):

Counseling 180 57%

College and/or Career Planning 89 28%

Family Counseling 67 21%

Athletics 179 56%

Pro-Social Clubs (e.g., Choose Peace, SAVE Promise) 75 24%

Performing Arts 75 24%

Mentoring 84 26%

Academic/Social Clubs (e.g., SGA, Debate, NHS, First Priority, etc.)

Peer Counseling/Peer Mediation

102 32%

ROTC

20 6%

Tutoring (e.g., push-in, pull-out, etc.)

144 45%

Extended Learning Opportunities (ELO)

83 26%

Other

102 32%

318 respondents

7. At my school, I participate in the following programs/services (check all that apply):

Counseling

37 12%

College and/or Career Planning

23 8%

Family Counseling

3 4%

Athletics

82 27%

Pro-Social Clubs (e.g., Choose Peace, SAVE Promise)

22 7%

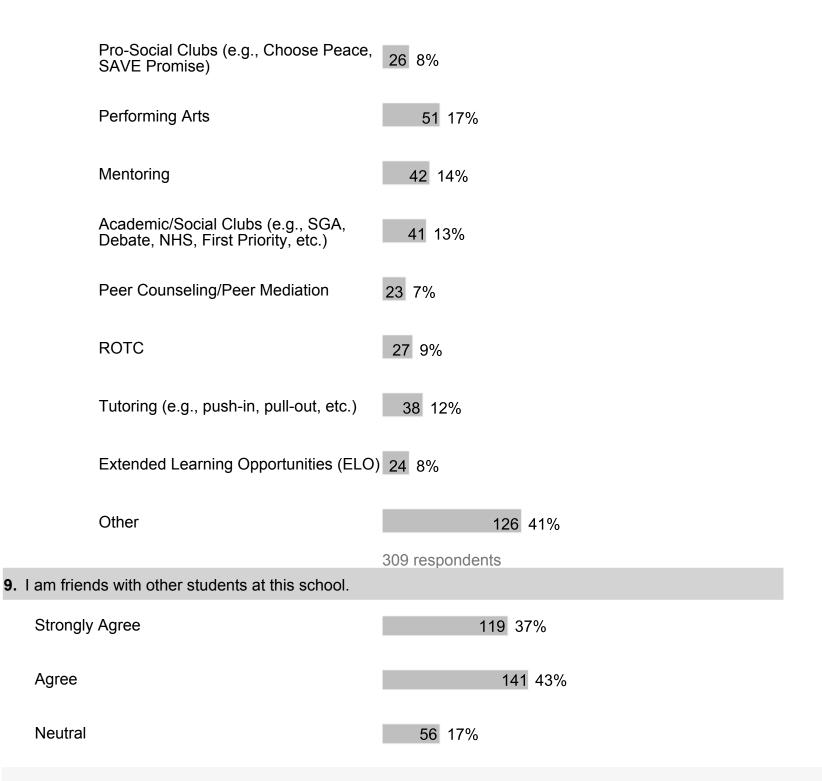
Performing Arts

33 11%

Mentoring 40 13% Academic/Social Clubs (e.g., SGA, Debate, NHS, First Priority, etc.) 43 14% Peer Counseling/Peer Mediation 21 7% 3 2% **ROTC** Tutoring (e.g., push-in, pull-out, etc.) 42 14% Extended Learning Opportunities (ELO) 26 9% Other 123 41% 299 respondents **8.** These are the programs/services at my school that I value most or would value if they were available at my school (check all that apply): 50 16% Counseling College and/or Career Planning 41 13% **Family Counseling** 35 11%

106 34%

Athletics



Disagree 3 2% Strongly Disagree 1% 325 respondents 10. Which character traits do you value the most in yourself and others? (check all that apply) 128 39% Cooperation Responsibility 200 62% Citizenship 106 33% Respect 247 76% Kindness 220 68% Honesty 212 65% Self-Control 193 59% Tolerance 116 36%

325 respondents

45 14%

11. I receive acknowledgement and/or praise for my strengths or accomplishments by adults at my school.

Patriotism

Strongly Agree 40 12% 123 38% Agree Neutral 140 44% 1 3% Disagree 2% Strongly Disagree 321 respondents **12.** I enjoy eating food prepared by the cafeteria. 18 6% Strongly Agree 42 13% Agree Neutral 136 42% Disagree 50 15% Strongly Disagree 79 24% 325 respondents

G. Accountability

1. In my school, a high-quality education is offered. Strongly Agree 28 9% Agree 99 31% Neutral 158 49% Disagree 24 8% Strongly Disagree 1 3% 320 respondents 2. My school provides me with challenging curriculum, uses a variety of teaching methods and learning experiences to develop the skills I need to succeed. Strongly Agree 35 11% Agree 140 44% 119 37% Neutral Disagree 16 5% Strongly Disagree 0 3% 320 respondents 3. My school motivates me to set academic goals and learn new things. Strongly Agree 37 11% Agree 122 38%

| | Neutral | 127 39% |
|------------|--|---|
| | Disagree | 21 7% |
| | Strongly Disagree | 15 5% 322 respondents |
| | My teachers use tests, projects, presentations, ght. | and portfolios to assess my understanding of what was |
| | Strongly Agree | 53 16% |
| | Agree | 143 44% |
| | Neutral | 89 28% |
| | Disagree | 18 6% |
| | Strongly Disagree | 5 2% |
| | N/A | 15 5% 323 respondents |
| 5. | My school prepares me for success in the next | school year. |
| | Strongly Agree | 54 17% |
| | Agree | 141 44% |
| | Neutral | 103 32% |
| | Disagree | 4 4% |
| | Strongly Disagree | 8 3% 320 respondents |
| . . | essons and materials in our school prepare us | s to be effective users of media and technology |

| | Strongly Agree | 30 9% |
|----------|--|---|
| | Agree | 123 39% |
| | Neutral | 143 45% |
| | Disagree | 4 4% |
| | Strongly Disagree | 8 3% 318 respondents |
| . o | In class, students spend considerable amounts blems, discussing ideas, creating their own wor | of time actively engaged in learning (such as solving |
| | Strongly Agree | 24 8% |
| | Agree | 118 37% |
| | Neutral | 147 46% |
| | Disagree | 21 7% |
| | Strongly Disagree | 0 3% 320 respondents |
| . [| My teachers effectively engage students in the | |
| | Strongly Agree | 32 10% |
| | Agree | 137 43% |
| | Neutral | 125 39% |
| | Disagree | 2 4% |
| | Strongly Disagree | 1 3% |

9. There are few distractions during class.

Strongly Agree 70 22%

Agree 98 30%

Neutral 118 37%

Disagree 20 6%

Strongly Disagree 16 5%

322 respondents

10. Students are encouraged to work in groups regularly.

Strongly Agree 28 9%

Agree 134 41%

Neutral 139 43%

Disagree 15 5%

Strongly Disagree ' 2%

323 respondents

11. Teachers are generally fair when it comes to grading student work.

Strongly Agree 43 13%

Agree 116 36%

Neutral 123 38%

Disagree 27 8%

Strongly Disagree 15 5%

324 respondents

12. I give class presentations or share my work with classmates.

Strongly Agree

32 10%

Agree

115 36%

Neutral

137 43%

Disagree

25 8%

Strongly Disagree

1 3%

320 respondents

13. I work on assignments that challenge me and/or take more than one class period to complete.

Strongly Agree

40 13%

Agree

137 43%

Neutral

118 37%

Disagree

4 4%

Strongly Disagree

0 3%

319 respondents

14. I complete meaningful homework to review what I learned in class and/or prepare for the next day's lesson.

Strongly Agree

30 9%

Agree

133 41%

Neutral

123 38%

| | Disagree | 21 7% |
|----|---|--------------------------|
| | Strongly Disagree | 15 5% 322 respondents |
| 5. | I receive feedback about my work that helps n | |
| | Strongly Agree | 34 11% |
| | Agree | 131 41% |
| | Neutral | 134 42% |
| | Disagree | 15 5% |
| | Strongly Disagree | 3 2% 322 respondents |
| 6. | I am provided opportunities to correct or impro | ove my work. |
| | Strongly Agree | 41 13% |
| | Agree | 156 48% |
| | Neutral | 113 35% |
| | Disagree | 9 3% |
| | Strongly Disagree | 1% 322 respondents |
| 7. | I am provided opportunities to participate in cla | · |
| | Strongly Agree | 47 15% |
| | Agree | 136 42% |

Neutral 125 39% 9 3% Disagree Strongly Disagree 1% 321 respondents 18. My teachers explain their expectations so I can be successful. Strongly Agree 59 18% Agree 142 44% Neutral 108 33% 9 3% Disagree 5 2% Strongly Disagree 323 respondents 19. My teachers provide me with information about how well I am doing in school. 43 13% Strongly Agree Agree 139 43% Neutral 115 36% Disagree 17 5% 3 2% Strongly Disagree 320 respondents 20. Teachers regularly post information online or send home a newsletter. Strongly Agree 23 7%

| | Agree | 89 28% |
|-------------------|---|--------------------------|
| | Neutral | 158 49% |
| | Disagree | 37 12% |
| | Strongly Disagree | 3 4% 320 respondents |
| 21. | My teachers keep my family informed of my ac | |
| | Strongly Agree | 28 9% |
| | Agree | 118 36% |
| | Neutral | 148 46% |
| | Disagree | 20 6% |
| | Strongly Disagree | 0 3% 324 respondents |
| 22. sch | 22. My school considers students' opinions when changing rules/policies and planning ways to improve the school. | |
| | Strongly Agree | 22 7% |
| | Agree | 95 30% |
| | Neutral | 160 50% |
| | Disagree | 24 8% |
| | Strongly Disagree | 19 6% 320 respondents |
| 23. | My school shares information about school su | ccess with my community. |

Strongly Agree 35 11%

Agree 112 35%

Neutral 157 49%

Disagree 2 4%

Strongly Disagree ' 2%

323 respondents

24. Our school uses different ways to communicate what is happening to parents and students.

Strongly Agree 36 11%

Agree 132 41%

Neutral 131 41%

Disagree 9 3%

Strongly Disagree 4 4%

322 respondents

H. Additional Information

1. What else would you like to tell us about your school?

Free form text answers are available in the exported CSV report