## **BCPS SCHOOL STAFF CUSTOMER SURVEY 2024**

run on 09/16/2024





### surveys BCPS SCHOOL STAFF CUSTOMER SURVEY 2024

run on 09/16/2024

Custom Survey 1 survey(s) 57 response(s)

Report Filters		
School:	Ethnicity:	Experience:
N/A	N/A	N/A
Gender:	Role:	Tag:
N/A	N/A	N/A




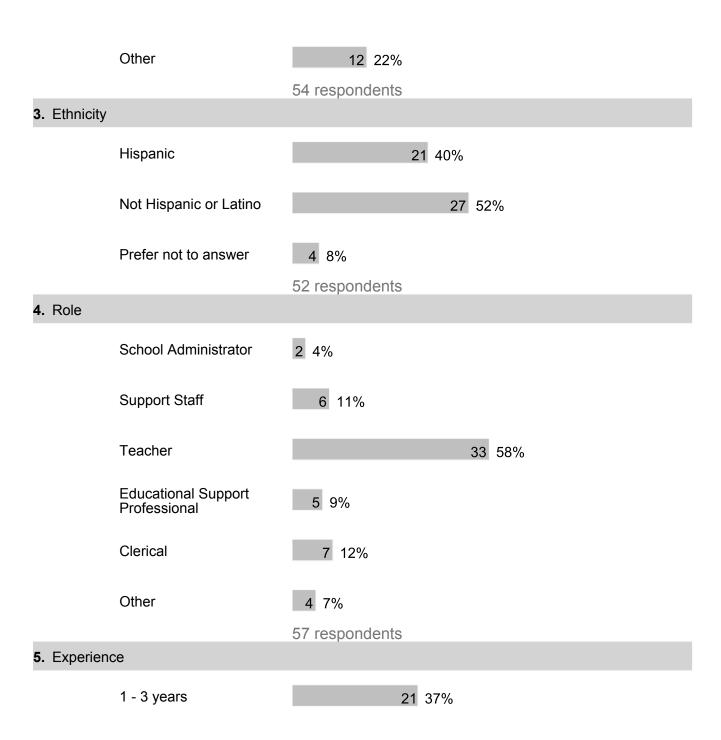
### **BCPS SCHOOL STAFF CUSTOMER SURVEY 2024**

run on 09/16/2024

Custom Survey 1 survey(s) 57 response(s)

#### **BCPS SCHOOL STAFF CUSTOMER SURVEY 2024**





4 - 10 years 19 33%

11 - 20 years 7 12%

More than 20 years 10 18%

# C. Safety

1. I feel safe at my school.		
Strongly Agree	25 44%	
Agree	17 30%	
Neutral	13 23%	
Disagree	2 4% 57 respondents	
2. I would recommend my school to my friends ar		
Strongly Agree	21 37%	
Agree	15 26%	
Neutral	11 19%	
Disagree	8 14%	
Strongly Disagree	<ul><li>2 4%</li><li>57 respondents</li></ul>	
rumors about, hit, shove, or hurt another student of	ng is when 1 or more students tease, threaten, spread over and over again. It is not bullying when 2 students of ease each other in a friendly way. Have students bullied or	
Strongly Agree	18 32%	
Agree	21 37%	

	Neutral	14 25%
	Disagree	2 4%
	Strongly Disagree	2 4%
4.	Has a student reported an incident of bullying of	57 respondents or cyberbullying to you this year?
	Yes	36 63%
	No	21 37%
		57 respondents
5.	After an incident of bullying or cyberbullying wa	as reported to me, I did the following (check all that apply):
	Reported the incident to administration	36 63%
	Addressed the incident myself	6 11%
	Confronted the alleged bully(ies) directly	4 7%
	Contacted the parents/guardians of the alleged bully(ies)	7 12%
	Does not apply to me	20 35%
^	After address in the bull its and bull it	57 respondents
b.	After addressing the bullying or cyberbullying re	eported to me, the bullying:
	Stopped	28 49%

Stayed the same 1 2%

Don't know 9 16%

Does not apply to me 19 33%

57 respondents

#### 7. In my school, rules are applied equally to students.

Strongly Agree 26 46%

Agree 14 25%

Neutral 9 16%

Disagree 7 12%

Strongly Disagree 1 2%

# **D.** Equity

1. My school provides an equitable and inclusive environment for staff.

Strongly Agree 25 44%

Agree 27 47%

Neutral 3 5%

Disagree 2 4%

## **E. School Support**

1. Our school provides teachers with sufficient instructional material and informational resources to meet students' needs.

Strongly Agree 22 39%

Agree 23 40%

Neutral 8 14%

Disagree 4 7%

57 respondents

2. Teachers in our school use a variety of technology as instructional resources.

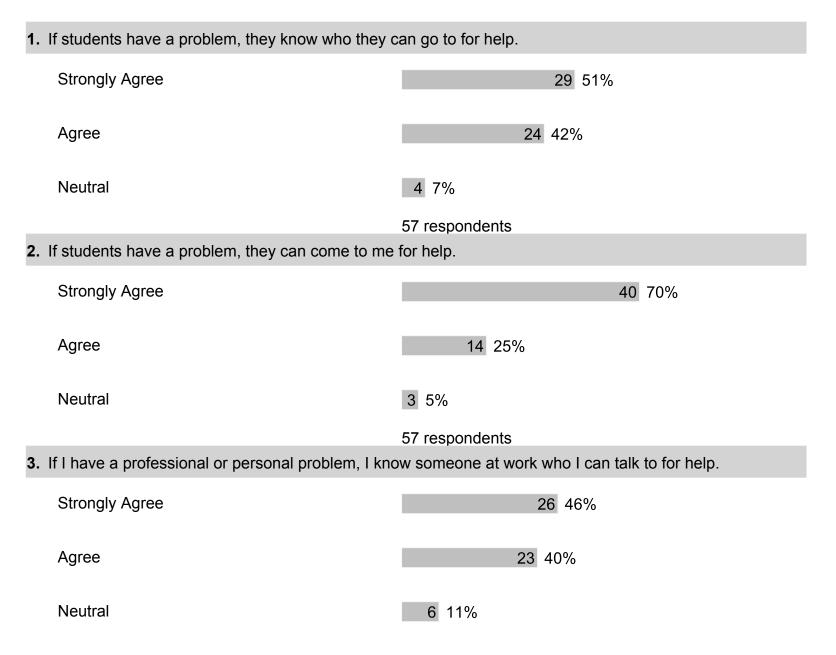
Strongly Agree 27 47%

Agree 26 46%

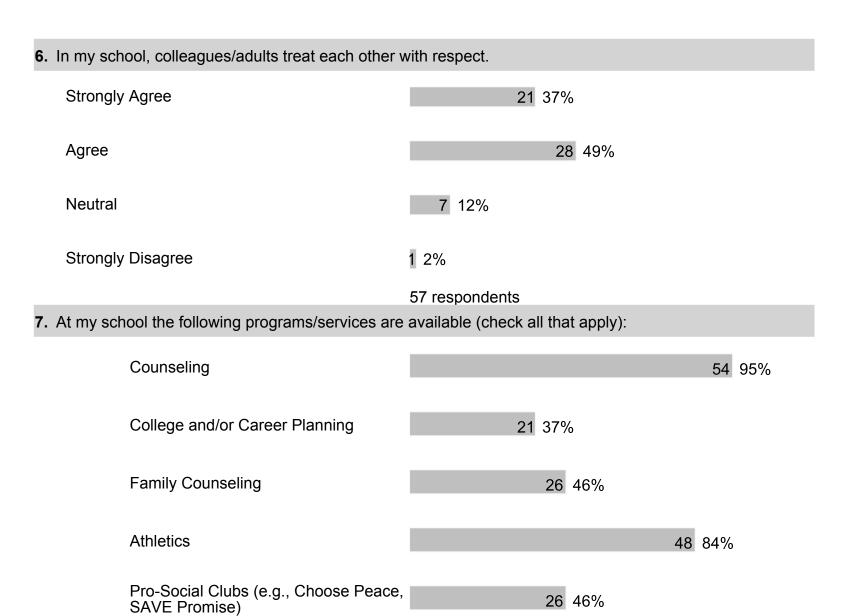
Neutral 3 5%

Disagree 1 2%

## F. Wellness Support



1 2% Disagree Strongly Disagree 1 2% 57 respondents 4. In my school, adults treat students with respect. 23 40% Strongly Agree Agree 29 51% Neutral 4 7% 1 2% Disagree 57 respondents 5. In my school, students treat adults with respect. Strongly Agree 9 16% Agree 16 28% Neutral 14 25% 12 21% Disagree Strongly Disagree 6 11% 57 respondents

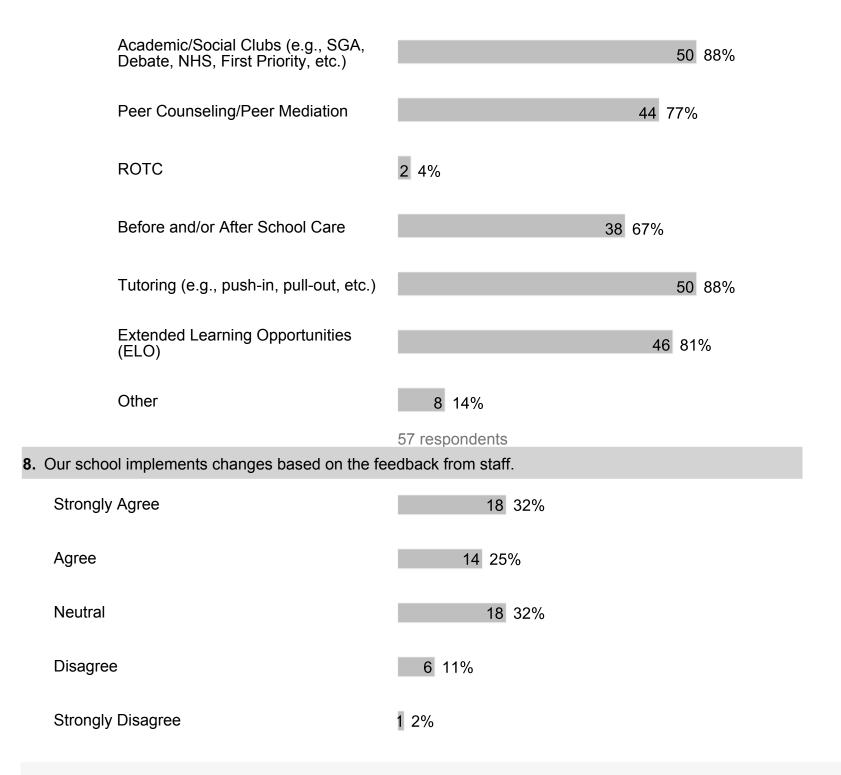


17 30%

34 60%

Performing Arts

Mentoring



#### 57 respondents

<b>a</b>	Our school	maintains	facilities	that	sunnort	student	learning
7.	Our Scribbi	maimains	iacillucs	uiai.	Support	Student	ı <del>c</del> anıllıy.

Strongly Agree 19 33%

Agree 21 37%

Neutral 14 25%

Disagree 3 5%

57 respondents

#### 10. I enjoy eating food prepared by the cafeteria.

Strongly Agree 9 16%

Agree 1 2%

Neutral 23 40%

Disagree 12 21%

Strongly Disagree 12 21%

57 respondents

#### 11. Families regularly participate in school involvement activities offered by our school.

Strongly Agree 11 19%

	Agree	19 33%
	Neutral	15 26%
	Disagree	8 14%
	Strongly Disagree	4 7%
		57 respondents
2.	Our school has a family resource center and/or	
	Strongly Agree	19 34%
	Agree	16 29%
	Neutral	18 32%
	Disagree	1 2%
	Strongly Disagree	2 4%
		56 respondents
3.	Our school asks families for their ideas on the be	est way to communicate school-related information.
	Strongly Agree	18 32%
	Agree	21 37%

Neutral 17 30%

Disagree 1 2%

## **G.** Accountability

**1.** Our school has a culture of high expectations.

Strongly Agree 23 40%

Agree 21 37%

Neutral 8 14%

Disagree 4 7%

Strongly Disagree 1 2%

57 respondents

2. Our school has a continuous improvement process.

Strongly Agree 22 39%

Agree 23 41%

Neutral 9 16%

Disagree 2 4%

56 respondents

3. Our school's leaders expect staff members to hold all students to high academic standards.

Strongly Agree 23 41%

Agree 28 50%

Neutral 4 7%

Disagree 1 2%

4. Our school's lead	Our school's leaders hold themselves accountable for student learning.		
Strongly Agree		21 37%	
Agree		23 40%	
Neutral		8 14%	
Disagree		4 7%	
Strongly Disagro	ee	1 2% 57 respondents	
5. Our school's lead	lers hold all staff members ac	ccountable for student learning	g.
Strongly Agree		25 45%	
Agree		29 52	2%
Neutral		<ul><li>2 4%</li><li>56 respondents</li></ul>	
6. I receive feedback from my supervisor regarding my professional performance.			
Strongly Agree		29 52	2%
Agree		21 38%	
Neutral		4 7%	
Disagree		<ul><li>2 4%</li><li>56 respondents</li></ul>	
7. Our school's leaders regularly evaluate staff members on criteria designed to improve teaching and learning.			

Strongly Agree	25 45%
Agree	22 39%
Neutral	8 14%
Disagree  In our school, staff members use multiple type	1 2% 56 respondents es of assessments and data to modify instruction and address
he unique learning needs of all students.	of descessification and data to modify instruction and data cos
Strongly Agree	26 47%
Agree	22 40%
Neutral	5 9%
Disagree	2 4% 55 respondents
<ol><li>Our school uses the results of student assess</li></ol>	sments to improve teaching and learning.
Strongly Agree	26 47%
Agree	24 44%
Neutral	5 9% 55 respondents
<ol><li>Our school's leaders use data to monitor stumprovement goals.</li></ol>	dent progress, student achievement and our school
Strongly Agree	30 56%
Agree	21 39%

	Neutral	3 6% 54 respondents
11.	In our school, a formal process is in place to	support new staff members in their professional practice.
	Strongly Agree	20 36%
	Agree	19 34%
	Neutral	13 23%
	Disagree	3 5%
	Strongly Disagree	1 2% 56 respondents
12.	My lessons provide opportunities for students	•
	Strongly Agree	29 52%
	Agree	20 36%
	Neutral	7 13% 56 respondents
13.	I structure lessons, tasks and activities that re	equire students' use of digital tools for learning.
	Strongly Agree	24 43%
	Agree	21 38%
	Neutral	11 20% 56 respondents
14.	I use student achievement data to modify and	d adjust materials and lessons for my students.
	Strongly Agree	28 50%

	Agree	19 34%
	Neutral	9 16%
		56 respondents
15.	I use formative assessments to monitor stude	
	Strongly Agree	27 48%
	Agree	19 34%
	Neutral	10 18%
		56 respondents
1 <b>6.</b> stud	I participate in targeted professional learning dents.	activities designed to meet the individual needs of my
	Strongly Agree	25 45%
	Agree	22 39%
	Neutral	9 16%
		56 respondents
17.	Teachers participate in collaborative learning	communities across grade levels and/or content areas.
	Strongly Agree	25 45%
	Agree	20 36%
	Neutral	10 18%
	Disagree	1 2%
		56 respondents
18	The school ensures I receive formal training in	in the use of student assessment data

	Strongly Agree	21 38%
	Agree	23 42%
	Neutral	10 18%
	Disagree	1 2%
19.	In our school, staff members provide peer co	55 respondents aching to teachers.
	Strongly Agree	25 45%
	Agree	22 39%
	Neutral	9 16% 56 respondents
<b>20.</b> the	In our school, staff members participate in coschool.	ontinuous professional learning based on identified needs of
	Strongly Agree	25 45%
	Agree	26 46%
	Neutral	4 7%
	Disagree	1 2% 56 respondents
21.	I am provided with professional development	
	Strongly Agree	25 45%
	Agree	24 44%
	Neutral	4 7%

	Disagree	1 2%
	Strongly Disagree	1 2%
		55 respondents
2.	Our school shares responsibility for student le	earning with its staff, parents and community members.
	Strongly Agree	23 41%
	Agree	24 43%
	Neutral	8 14%
	Strongly Disagree	1 2%
		56 respondents
3.	I feel confident in my classroom managemen	t strategies.
	Strongly Agree	25 45%
	Agree	18 33%
	Neutral	12 22%
		55 respondents
4.	Our school ensures the effective use of funds	s available through the budget, grants, awards, etc.
	Strongly Agree	21 38%
	Agree	18 32%
	Neutral	15 27%
	Disagree	2 4%
		56 respondents
5.	Teachers keep parents informed regularly ab	out their child's progress and how they are being graded.

	Strongly Agree	23 41%
	Agree	24 43%
	Neutral	7 13%
	Disagree	2 4% 56 respondents
26.	Most teachers report student progress in eas	y to understand language to families.
	Strongly Agree	22 40%
	Agree	22 40%
	Neutral	10 18%
	Disagree	1 2%
27.	I provide students with timely feedback about	55 respondents their learning.
	Strongly Agree	28 50%
	Agree	19 34%
	Neutral	9 16%
		56 respondents
28.	I schedule conferences to share student learn	ning progress with families.
	1 time per year	9 16%
	2 times per veer	14 250/
	2 times per year	14 25%

	3 or more times per year	19 33%				
	Does not apply	15 26%				
		57 respondents				
2 <b>9</b> . SA	Our school provides opportunities for stakeholders to be involved through the School Advisory Council AC) and/or the School Advisory Forum (SAF).					
	Strongly Agree	30 54%				
	Agree	17 30%				
	Neutral	9 16%				
		56 respondents				
80.	Our school's leaders ensure staff members use supervisory feedback to improve student learning.					
	Strongly Agree	25 45%				
	Agree	20 36%				
	Neutral	10 18%				
	Disagree	1 2%				
		56 respondents				
31.	I regularly post information online or send home a newsletter.					
	Strongly Agree	16 29%				
	Agree	14 25%				
	Neutral	18 32%				
	Disagree	6 11%				

	Strongly Disagree	2 4%				
		56 respondents				
32.	Our school communicates well about its goals and activities.					
	Strongly Agree	24 43%				
	Agree	26 46%				
	Neutral	5 9%				
	Disagree	1 2%				
		56 respondents				
33.	Our school communicates information in way	rs that are easy for families to understand.				
	Strongly Agree	25 45%				
	Agree	25 45%				
	Neutral	5 9%				
	Disagree	1 2%				
24	I am accessible via (shock all that apply):	56 respondents				
<b>34.</b>	I am accessible via (check all that apply):					
	Emails	56 98%				
	Texts	37 65%				
	IONO	37 03 /6				
	Phone calls	44 77%				

Pei	rsoi	าลโ	vis	its
		ıaı	V 13	110

27 47%

## **H.** Additional Information

1. What else would you like to tell us?

Free form text answers are available in the exported CSV report