BCPS STUDENT (Grades 6-12) CUSTOMER SURVEY 2024

run on 10/04/2024





surveys BCPS STUDENT (Grades 6-12) CUSTOMER SURVEY 2024

run on 10/04/2024

Custom Survey 1 survey(s) 985 response(s)

Report Filters		
School: N/A	Race: N/A	Grade: N/A
Gender: N/A	Ethnicity: N/A	Tag: N/A

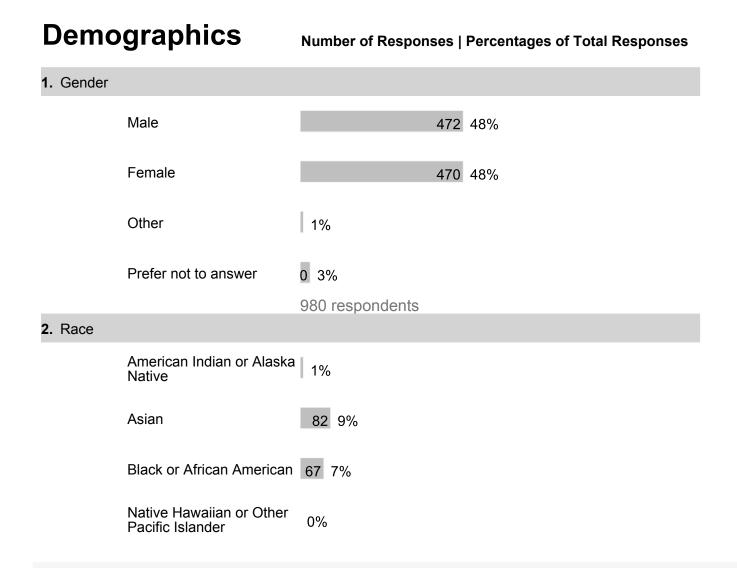


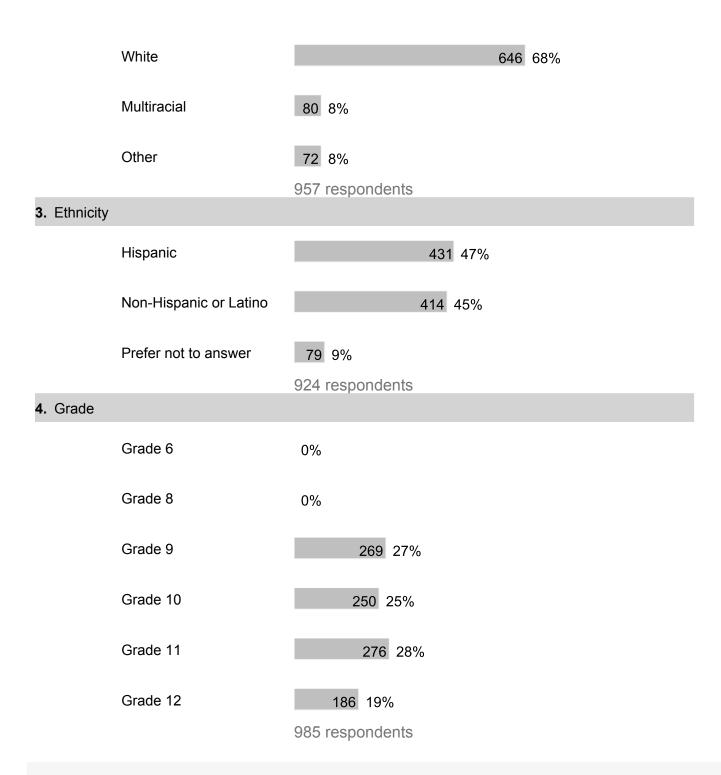
BCPS STUDENT (Grades 6-12) CUSTOMER SURVEY 2024

run on 10/04/2024

Custom Survey 1 survey(s) 985 response(s)

BCPS STUDENT (Grades 6-12) CUSTOMER SURVEY 2024





C. Safety

1. I feel safe at my school.		
Stror	igly Agree	165 17%
Agre	e	440 45%
Neut	ral	295 30%
Disa	gree	52 5%
Stror	gly Disagree	3 3% 985 respondents
2. I feel safe getting to and from my school.		
Stron	gly Agree	239 24%
Agre	е	458 46%
Neut	ral	226 23%
Disa	gree	4 3%
Stror	igly Disagree	8 3% 985 respondents
3. *Note: Remember, this survey is anonymous, please report any bullying concerns to a trusted adult at you		

Yes

95 10%

^{3.} *Note: Remember, this survey is anonymous, please report any bullying concerns to a trusted adult at your school. The next 10 questions ask about bullying. Bullying is when 1 or more students tease, threaten, spread rumors about, hit, shove, or hurt another student over and over again. It is not bullying when 2 students of about the same strength or power argue, fight or tease each other in a friendly way. During the past 12 months, have you ever been bullied on school property?

Ν	o
---	---

890 90%

985 respondents

4. The primary location on school property where I was bullied during the last 12 months was:

On the school bus

1%

In the classroom

6 4%

In the cafeteria

1%

In the hallway

1%

In the restroom

0%

Other school area

3 2%

Does not apply to me

902 92%

984 respondents

5. During the past 12 months, have you ever been electronically bullied? (Count being bullied through texting, Instagram, TikTok, Snapchat or other social media.)

Yes

67 7%

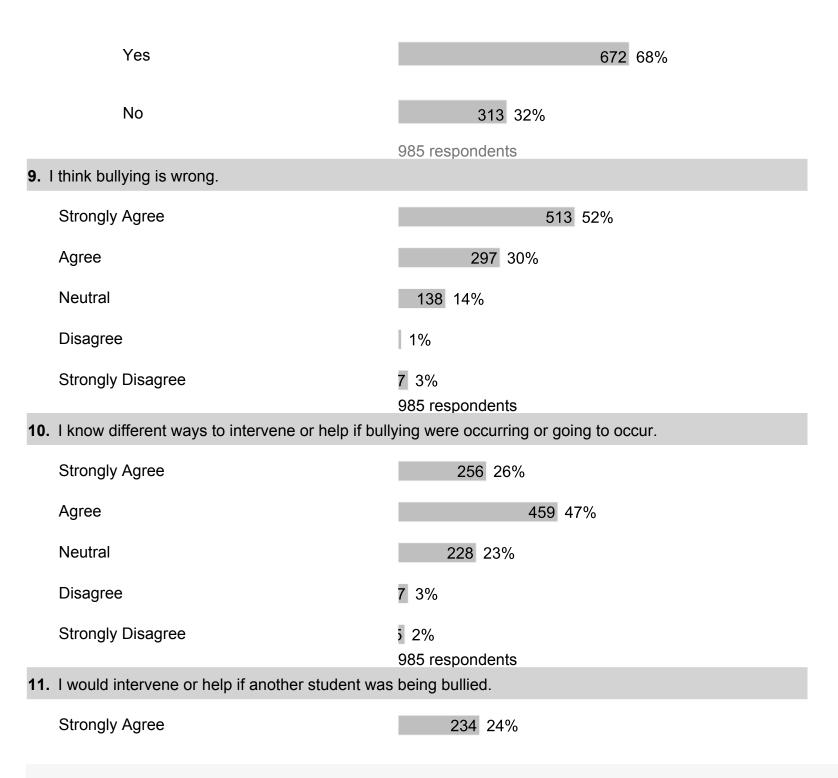
No

918 93%

6. After I was bullied, I:			
	Told an adult at school	3 2%	
	Told a parent	3 2%	
	Told a friend	7 3%	
	Told someone else	1%	
	Did not tell anyone	3 3%	
	Doesn't apply to me		874 89%
		985 respondents	
7. After I told an adult at school about being bullied, the bullying:			
	Stopped	2 3%	
	Got worse	3 2%	
	Stayed the same	0 3%	
	Doesn't apply to me		907 92%
		985 respondents	

8. A teacher or another adult at school taught our class about what bullying is this school year.

Powered by AdvancED eProve



Agree

398 40%

Neutral

295 30%

Disagree

7 4%

Strongly Disagree

1 2%

985 respondents

12. What can adults do to help stop bullying at school?

Supervise the school better

190 19%

Start a student patrol program

2 3%

Make punishment for bullying more harsh

255 26%

Intervene more when they see bullying or disrespect

239 24%

Talk/teach about bully prevention and/ or intervention in class

68 7%

Help students work together and make friends

90 9%

Teach and celebrate kindness and respect more

111 11%

985 respondents

13. During the past 30 days, how many days did you carry a weapon such as a gun, knife or club on school property?

0 days		956 97%
1 day	0%	
2 or 3 days	1%	
4 or 5 days	1%	
6 or more days	1%	
	985 respondents	

14. During the past 30 days, how many times have you been threatened by another student at school?

0 times 911 92%

1 time 6 3%

2 or 3 times 3 2%

4 or 5 times 1%

6 or 7 times 0%

8 or 9 times 0%

10 or 11 times 0%

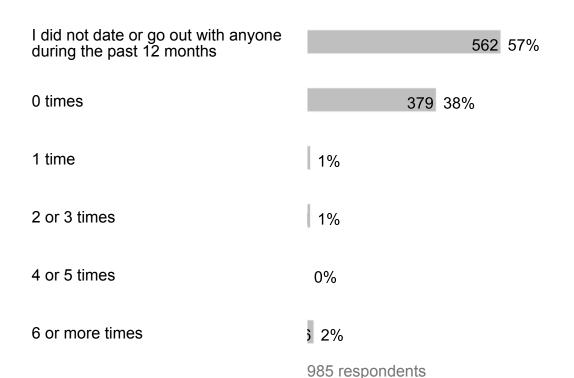
12 or more times 1%

985 respondents

15. During the past 12 months, how many times were you in a physical fight on school property?

0 times		932 95%
1 time	3 2%	
2 or 3 times	1%	
4 or 5 times	1%	
6 or 7 times	0%	
8 or 9 times	0%	
10 or 11 times	0%	
12 or more times	1%	
	984 respondents	

^{16.} During the past 12 months, how many times did someone you were dating or going out with physically hurt you on purpose? (Count such things are being hit, slammed into something or injured with an object or weapon.)



17. During the past 30 days, how many days did you have at least one drink of alcohol? (Alcohol includes drinking beer, wine, flavored alcoholic beverages and liquor such as rum, gin, vodka, whiskey, etc.) For the purpose of this question, drinking alcohol does not include drinking a few sips of wine for religious purposes.

0 days		912 93%
1 or 2 days	5 4%	
3 or 5 days	1%	
6 to 9 days	1%	
10 to 19 days	1%	

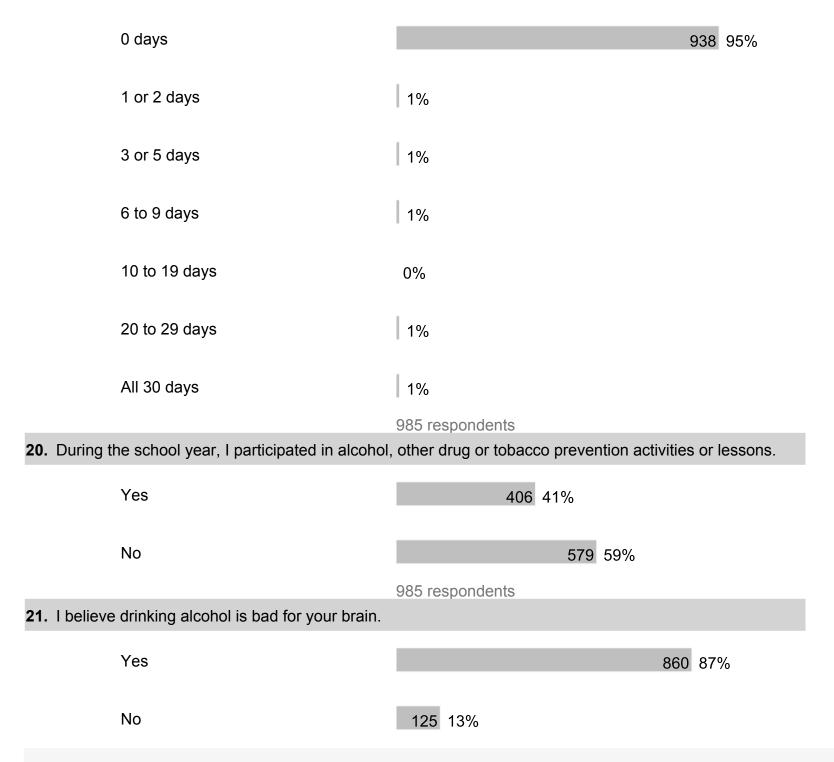
20 to 29 days 0%
All 30 days 1%

985 respondents

18. During the past 30 days, how many days did you use an electronic vapor product? (Electronic vapor products include JUUL, SMOK, Suorin, Vuse, blu e-cigarettes, vapes, vape pens, e-cigars, e-hookahs, hookah pens, mods, etc.)

0 days		937 95%
1 or 2 days	1%	
3 or 5 days	1%	
6 to 9 days	0%	
10 to 19 days	0%	
20 to 29 days	1%	
All 30 days	2%	
	985 respondents	

^{19.} During the past 30 days, how many days did you use marijuana (also called pot or weed)? Do not count CBD-only or hemp products, which come from the same plant as marijuana, but do not cause a high when used alone.



22. In your opinion, what percentage of Broward County students in grades 6 - 12 choose not to drink alcohol?



985 respondents

23. I believe using drugs are bad for your health.



No 64 6%

985 respondents

24. At what age is a human brain fully developed?

15 5 3%

18 82 8%

25 878 89%

985 respondents

25. My school is clean and well-maintained.

Strongly Agree 90 9%

Agree 326 33%

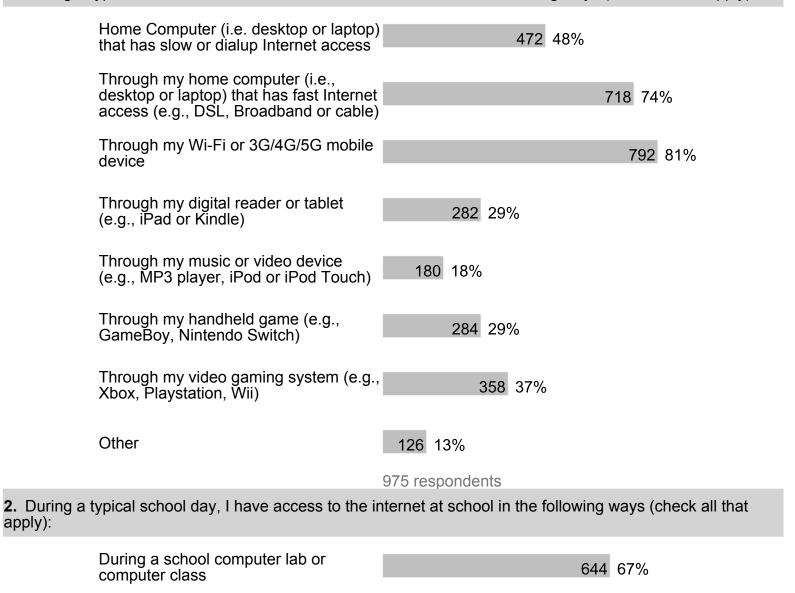
Neutral 346 35%

Disagree 149 15%

Strongly Disagree 74 8%

D. Equity

1. During a typical week, I have access to the internet at home in the following ways (check all that apply):



apply):

During an academic class other than computer lab or computer class such as English or Math class

Through school library computers

Through my own laptop that I bring to school

Through my own tablet computer (such as an iPad) that I bring to school

Through my Wi - Fi or 3G/4G/5G mobile device that I bring to school

Other

103 11%

955 respondents

E. School Support

1. My school provides sufficient material resources (books, supplies, technology, etc.) to meet my needs.

Strongly Agree 170 17%

Agree 445 46%

Neutral 296 30%

Disagree .4 4%

Strongly Disagree 3 2%

978 respondents

2. I would recommend my school to my friends.

Strongly Agree 147 15%

Agree 367 38%

Neutral 331 34%

Disagree 82 8%

Strongly Disagree 50 5%

F. Wellness Support

1. If I have a problem, I know who I can go to for help. Strongly Agree 173 18% Agree 431 44% Neutral 298 31% 52 5% Disagree 3 2% Strongly Disagree 977 respondents 2. In my school, students treat adults with respect. Strongly Agree 89 9% 251 26% Agree

Neutral 425 44%

Disagree 151 15%

Strongly Disagree 59 6%

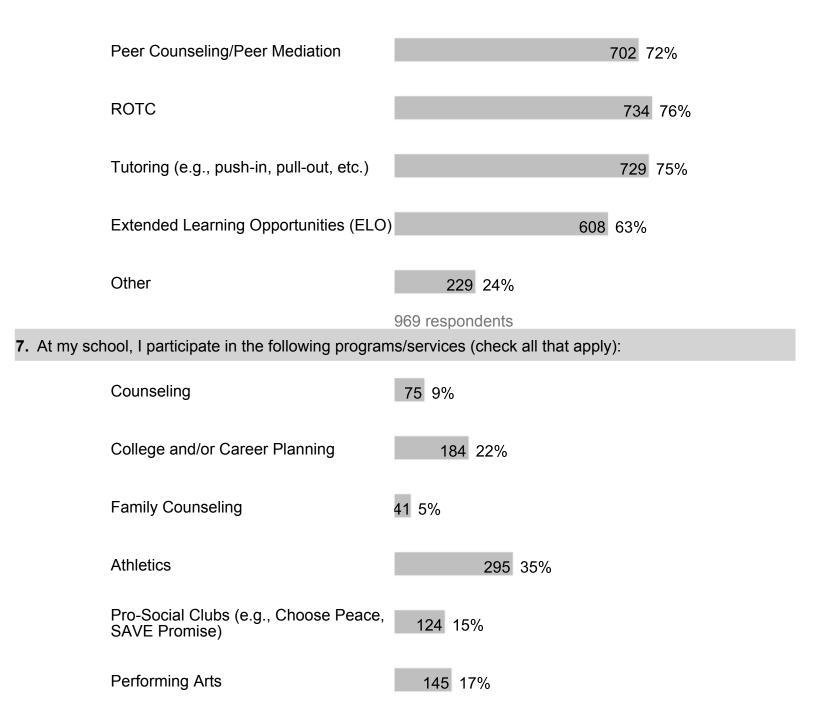
3. In my school, adults treat students with respect. Strongly Agree 98 10% Agree 377 39% Neutral 367 38% Disagree 97 10% Strongly Disagree 8 4% 977 respondents 4. In my school, students treat each other with respect. 82 8% Strongly Agree Agree 271 28% Neutral 427 44% 133 14% Disagree Strongly Disagree 64 7% 977 respondents 5. My school provides me the support that I need. Strongly Agree 122 13%

414 43% Agree Neutral 353 36% Disagree 50 5% Strongly Disagree 5 4% 974 respondents **6.** At my school, the following programs/services are available (check all that apply): Counseling 820 85% College and/or Career Planning 771 80% **Family Counseling** 514 53% 792 82% **Athletics** Pro-Social Clubs (e.g., Choose Peace, SAVE Promise) 603 62%

Performing Arts 728 75%

Mentoring 438 45%

Academic/Social Clubs (e.g., SGA, Debate, NHS, First Priority, etc.) 735



Mentoring 5 4%

Academic/Social Clubs (e.g., SGA, Debate, NHS, First Priority, etc.)

Peer Counseling/Peer Mediation 40 5%

ROTC 56 7%

Tutoring (e.g., push-in, pull-out, etc.) 138 16%

Extended Learning Opportunities (ELO) 125 15%

Other 231 27%

852 respondents

231 27%

8. These are the programs/services at my school that I value most or would value if they were available at my school (check all that apply):

Counseling 193 22%

College and/or Career Planning 249 29%

Family Counseling 107 12%

Athletics 295 34%

Pro-Social Clubs (e.g., Choose Peace, 120 14% SAVE Promise) Performing Arts 162 19% Mentoring 84 10% Academic/Social Clubs (e.g., SGA, 177 21% Debate, NHS, First Priority, etc.) Peer Counseling/Peer Mediation 99 11% **ROTC** 72 8% Tutoring (e.g., push-in, pull-out, etc.) 163 19% Extended Learning Opportunities (ELO) 124 14% Other 299 35% 862 respondents 9. I am friends with other students at this school. Strongly Agree 357 36% Agree 425 43% Neutral 167 17%

Disagree 3 2%

Strongly Disagree) 2%

Cooperation

985 respondents

532 54%

10. Which character traits do you value the most in yourself and others? (check all that apply)



Respect 803 82%

Kindness 720 73%

Honesty 686 70%

Self-Control 593 60%

Tolerance 479 49%

Patriotism 230 23%

985 respondents

11. I receive acknowledgement and/or praise for my strengths or accomplishments by adults at my school.

Strongly Agree 127 13%

Agree 354 36%

Neutral 377 39%

Disagree 75 8%

Strongly Disagree 44 5%

977 respondents

12. I enjoy eating food prepared by the cafeteria.

Strongly Agree 54 5%

Agree 140 14%

Neutral 352 36%

Disagree 172 17%

Strongly Disagree 267 27%

G. Accountability

1. In my school, a high-quality education is offered.

Strongly Agree 149 15%

Agree 434 44%

Neutral 333 34%

Disagree 1 3%

Strongly Disagree 2 3%

979 respondents

2. My school provides me with challenging curriculum, uses a variety of teaching methods and learning experiences to develop the skills I need to succeed.

Strongly Agree 149 15%

Agree 445 46%

Neutral 317 32%

Disagree 7 4%

Strongly Disagree 9 3%

977 respondents

3. My school motivates me to set academic goals and learn new things.

Strongly Agree 124 13%

Agree 406 41%

	Neutral	338 34%
	Disagree	73 7%
	Strongly Disagree	9 4% 980 respondents
1. au	My teachers use tests, projects, presentations, ght.	and portfolios to assess my understanding of what was
	Strongly Agree	166 17%
	Agree	474 48%
	Neutral	263 27%
	Disagree	2 2%
	Strongly Disagree	3 2%
	N/A	8 4% 981 respondents
5. My school prepares me for success in the next school year.		
	Strongly Agree	135 14%
	Agree	447 46%
	Neutral	330 34%
	Disagree	7 4%
	Strongly Disagree	1 3% 980 respondents
3	Lessons and materials in our school prepare us	s to be effective users of media and technology

Strongly Agree 131 13% 427 44% Agree Neutral 334 34% Disagree 53 5% 2 3% Strongly Disagree 977 respondents **7.** In class, students spend considerable amounts of time actively engaged in learning (such as solving problems, discussing ideas, creating their own work, reading, writing, speaking and researching). 117 12% Strongly Agree Agree 393 40% Neutral 367 38% 63 6% Disagree Strongly Disagree 7 4% 977 respondents 8. My teachers effectively engage students in the classroom and encourage creative thinking. Strongly Agree 118 12% Agree 392 40% Neutral 374 38% Disagree 58 6% Strongly Disagree 4 3%

976 respondents

9. There are few distractions during class.

Strongly Agree 100 10%

Agree 278 28%

Neutral 413 42%

Disagree 125 13%

Strongly Disagree 64 7%

980 respondents

10. Students are encouraged to work in groups regularly.

Strongly Agree 90 9%

Agree 316 32%

Neutral 444 45%

Disagree 88 9%

Strongly Disagree .0 4%

978 respondents

11. Teachers are generally fair when it comes to grading student work.

Strongly Agree 113 12%

Agree 379 39%

Neutral 391 40%

Disagree 56 6%

Strongly Disagree

9 4%

978 respondents

12. I give class presentations or share my work with classmates.

Strongly Agree

106 11%

Agree

370 38%

Neutral

383 39%

Disagree

84 9%

Strongly Disagree

6 4%

979 respondents

13. I work on assignments that challenge me and/or take more than one class period to complete.

Strongly Agree

170 17%

Agree

458 47%

Neutral

301 31%

Disagree

5 3%

Strongly Disagree

6 3%

980 respondents

14. I complete meaningful homework to review what I learned in class and/or prepare for the next day's lesson.

Strongly Agree

126 13%

Agree

396 40%

Neutral

353 36%

	Disagree	65 7%
	Strongly Disagree	-0 4% 980 respondents
5.	I receive feedback about my work that helps m	
	Strongly Agree	112 11%
	Agree	344 35%
	Neutral	382 39%
	Disagree	97 10%
	Strongly Disagree	4 4% 979 respondents
6.	I am provided opportunities to correct or impro	
	Strongly Agree	117 12%
	Agree	377 39%
	Neutral	362 37%
	Disagree	77 8%
	Strongly Disagree	16 5% 979 respondents
7.	I am provided opportunities to participate in cla	
	Strongly Agree	123 13%
	Agree	477 49%

Neutral 336 34%) 2% Disagree Strongly Disagree 3 2% 979 respondents 18. My teachers explain their expectations so I can be successful. Strongly Agree 128 13% Agree 436 45% Neutral 354 36% 3 3% Disagree 1 2% Strongly Disagree 975 respondents 19. My teachers provide me with information about how well I am doing in school. 118 12% Strongly Agree Agree 403 41% Neutral 358 37% Disagree 68 7% 0 3% Strongly Disagree 977 respondents 20. Teachers regularly post information online or send home a newsletter. Strongly Agree 114 12%

Agree 354 36% Neutral 398 41% Disagree 71 7% Strongly Disagree 7 4% 974 respondents 21. My teachers keep my family informed of my academic progress. Strongly Agree 125 13% Agree 326 33% Neutral 378 39% Disagree 101 10% Strongly Disagree 14 5% 974 respondents 22. My school considers students' opinions when changing rules/policies and planning ways to improve the school. Strongly Agree 99 10% Agree 291 30% Neutral 404 42% Disagree 98 10% Strongly Disagree 80 8% 972 respondents 23. My school shares information about school success with my community.

Strongly Agree 126 13%

Agree 367 38%

Neutral 400 41%

Disagree 2 4%

Strongly Disagree 9 4%

974 respondents

24. Our school uses different ways to communicate what is happening to parents and students.

Strongly Agree 128 13%

Agree 403 41%

Neutral 376 38%

Disagree 9 4%

Strongly Disagree 1 3%

H. Additional Information

1. What else would you like to tell us about your school?

Free form text answers are available in the exported CSV report