BCPS PARENT CUSTOMER SURVEY 2024 (English, Spanish, Portuguese and Haitian Creole)

run on 09/29/2024





surveys BCPS PARENT CUSTOMER SURVEY 2024 (English, Spanish, Portuguese a...1

run on 09/29/2024

Custom Survey	1 survey(s) 146 response(s)
---------------	-----------------------------

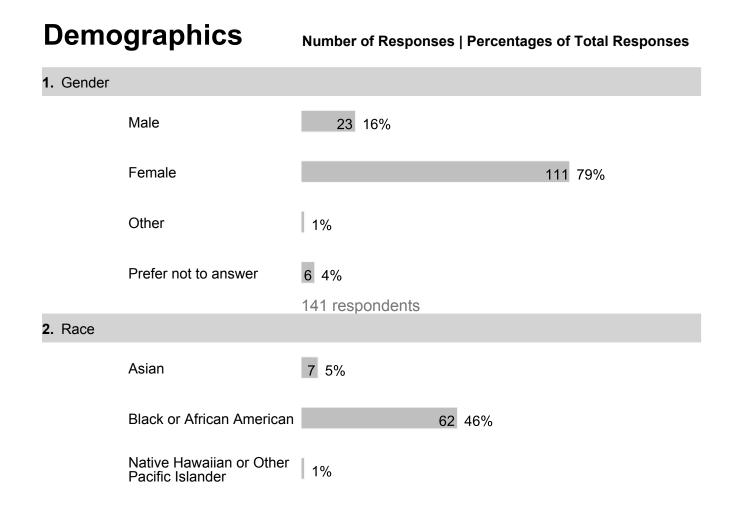
Report Filters		
School: N/A	Race: N/A	Grade: N/A
Gender: N/A	Ethnicity: N/A	Tag: N/A

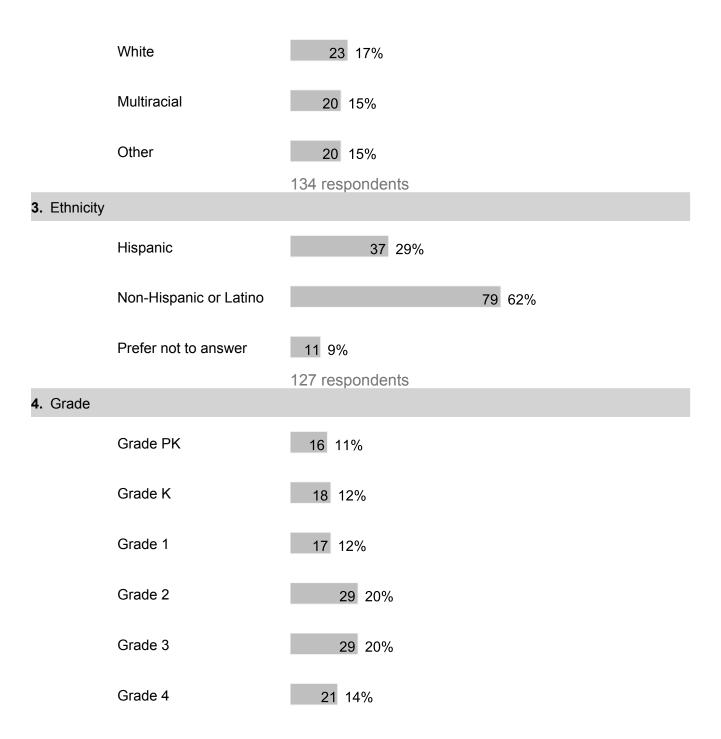


BCPS PARENT CUSTOMER SURVEY 2024 (English, Spanish, Portuguese

Custom Survey 1 survey(s) 146 response(s)

BCPS PARENT CUSTOMER SURVEY 2024 (English, Spanish, Portuguese and Haitian Creole)





Grade 5 14 10%

Grade 6 1%

Grade 9 1%

146 respondents

B. Safety

1. My child feels safe at school. 75 51% Strongly Agree Agree 60 41% Neutral 8 5% Disagree 1% Strongly Disagree 1% 146 respondents 2. My child's school is clean and well-maintained. Strongly Agree 70 48% Agree 66 45% Neutral 8 5% Disagree 1% 146 respondents 3. I would recommend my child's school to my friends and/or family. Strongly Agree 74 51% Agree 49 34% Neutral 12 8% 4 3% Disagree

Strongly Disagree	5 3% 144 respondents	
4. Bullying is when 1 or more students tease, threaten, spread rumors about, hit, shove or hurt another student over and over again. It is not bullying when 2 students of about the same strength or power argue, ight or tease each other in a friendly way. Have students bullied or cyberbullied your child at school this year?		
Strongly Agree	18 13%	
Agree	13 9%	
Neutral	19 13%	
Disagree	38 26%	
Strongly Disagree	56 39%	
144 respondents 5. After my child was bullied, I contacted school staff.		
Strongly Agree	15 11%	
Agree	8 6%	
Neutral	16 12%	
Disagree	1%	
Strongly Disagree	1%	
Does Not Apply	96 70% 138 respondents	

6. After I contacted school staff, the bullying behavior against my child stopped.

Strongly Agree 13 9%

Agree 9 6%

Neutral 17 12%

Disagree 3 2%

Strongly Disagree 1 1%

Does Not Apply 97 69%
140 respondents

C. Equity

1. Our school provides an equitable and inclusive environment for students.

Strongly Agree 78 54%

Agree 52 36%

Neutral 12 8%

Disagree 1%

Strongly Disagree 1%

144 respondents

2. Intentionally Left Blank

14 48%

4 14%

5 17%

6 21%

29 respondents

D. School Support

1. Our school provides sufficient material resources (books, computers, learning materials, etc.) to meet student needs.

Strongly Agree 64 44%

Agree 61 42%

Neutral 13 9%

Disagree 4 3%

Strongly Disagree 1%

144 respondents

2. Our school provides qualified staff members to support student learning.

Strongly Agree 65 45%

Agree 65 45%

Neutral 9 6%

Disagree 4 3%

143 respondents

3. At school, my child has up-to-date computers and other technology to learn.

Strongly Agree 53 37%

Agree 67 47%

Neutral 21 15%

Disagree | 1%
Strongly Disagree | 1%

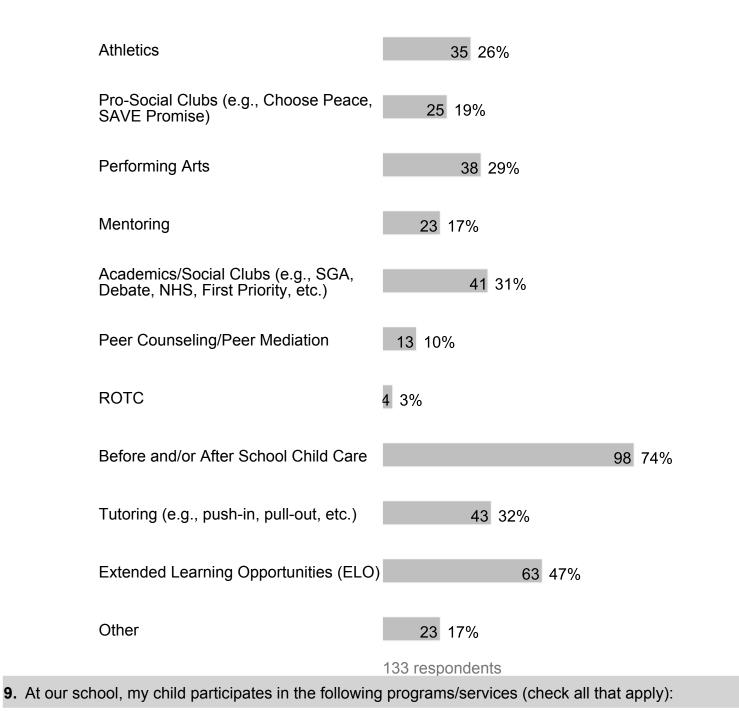
143 respondents

E. Wellness Support

1. If my child has a problem, they know who they can go to for help. 67 47% Strongly Agree 63 44% Agree Neutral 7 5% 7 5% Disagree 144 respondents 2. My child likes going to school. 76 53% Strongly Agree 55 38% Agree 9 6% Neutral Disagree 1% Strongly Disagree 1% 143 respondents 3. I would recommend my child's school to my friends and/or family.

Strongly Agree	83 58%	
Agree	44 31%	
Neutral	14 10%	
Disagree	3 2%	
	144 respondents	
Our school treats students with value, respect and compassion.		
Strongly Agree	78 54%	
Agree	59 41%	
Neutral	6 4%	
Disagree	1%	
	144 respondents	
The office staff is helpful and made me feel valued as a parent/guardian.		
Strongly Agree	86 60%	
Agree	51 36%	
Neutral	6 4%	
	143 respondents	

When visiting the school, I am greeted with courtesy and respect by the office staff.		
Strongly Agree	91 64%	
Agree	49 34%	
Neutral	1%	
Disagree	1%	
	143 respondents	
7. Phone calls to the school are answered in a polite	and respectful manner by the office staff.	
Strongly Agree	93 65%	
Agree	48 33%	
Agree	40 33%	
	3 2%	
	3 2% 144 respondents	
Neutral	3 2% 144 respondents	
Neutral 3. At our school, the following programs/services are	3 2% 144 respondents available (check all that apply):	



Counseling 7 8% **Family Counseling** 1% 6 6% **Athletics** Pro-Social Clubs (e.g., Choose Peace, 6 6% SAVE Promise) Performing Arts 13 14% 2 2% Mentoring Academics/Social Clubs (e.g., SGA, 16 17% Debate, NHS, First Priority etc.) 2 2% Peer Counseling/Peer Mediation 2 2% **ROTC** Before and/or After School Child Care 27 29% Tutoring (e.g., push-in, pull-out, etc.) 23 25%

Extended Learning Opportunities (ELO)

38 41%

Other

20 22%

93 respondents

10. At our school, these are the following programs/services that my child values most or would value if they were available (check all that apply):

Counseling

11 12%

College and/or Career Planning

6 6%

Family Counseling

10 11%

Athletics

27 29%

Pro-Social Clubs (e.g., Choose Peace, SAVE Promise)

18 19%

Performing Arts

27 29%

Mentoring

17 18%

Academics/Social Clubs (e.g., SGA Debate, NHS, First Priority, etc.)

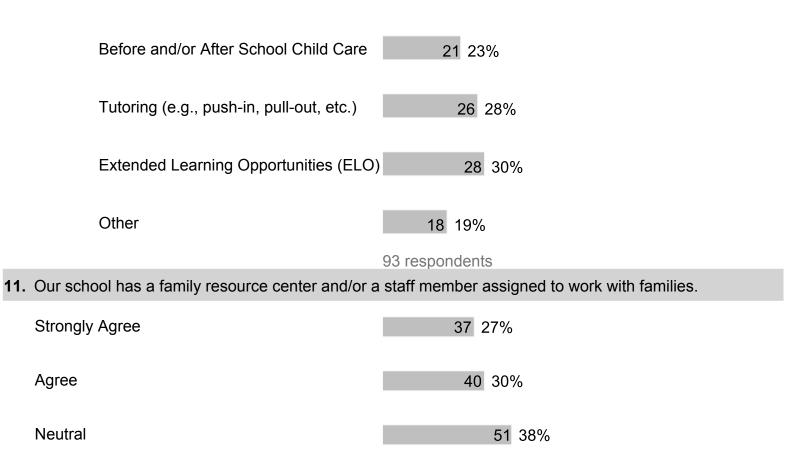
17 18%

Peer Counseling/Peer Mediation

7 8%

ROTC

2 2%



6 4%

1%

135 respondents

Disagree

Strongly Disagree

F. Accountability

1. The principal is a positive educational leader at the school. Strongly Agree 101 71% 35 24% Agree 5 3% Neutral Strongly Disagree 1% 143 respondents 2. The assistant principal(s) is a positive educational leader at the school. Strongly Agree 88 62% Agree 46 32% Neutral 8 6% Strongly Disagree 1% 143 respondents 3. Our school's administration provides strong instructional leadership. Strongly Agree 79 55% Agree 54 38% Neutral 9 6% Strongly Disagree 1% 143 respondents

4.	Our school has established goals and a plan for improving student learning.	
	Strongly Agree	79 56%
	Agree	48 34%
	Neutral	15 11%
5.	Our school meets my expectations to prepare m	142 respondents y child well for the next level of study.
	Strongly Agree	72 50%
	Agree	53 37%
	Neutral	13 9%
	Disagree	6 4%
6.	Our school shares responsibility for student learn	144 respondents ning with its staff, parents and community members.
	Strongly Agree	71 50%
	Agree	54 38%
	Neutral	15 10%
	Disagree	3 2%
7.	Our school has high expectations for students.	143 respondents
	Strongly Agree	72 51%
	Agree	59 42%

Neutral	9 6%
Disagree	1%
Strongly Disagree	1% 142 respondents
8. My child's teachers provide curriculum that mee	ts the learning needs of my child.
Strongly Agree	71 49%
Agree	55 38%
Neutral	14 10%
Disagree	3 2%
Strongly Disagree	1% 144 respondents
9. My child's teachers give work that challenges m	
Strongly Agree	70 49%
Agree	59 41%
Neutral	11 8%
Disagree	3 2% 143 respondents
10. My child's teachers work as a team to help my	
Strongly Agree	73 51%
Agree	54 38%

	Neutral	10 7%
	Disagree	4 3%
	Strongly Disagree	1% 142 respondents
11.	My child's teachers use a variety of teaching st	
	Strongly Agree	72 51%
	Agree	50 35%
	Neutral	14 10%
	Disagree	6 4% 142 respondents
12.	My child's teachers adjust the instruction to me	et my child's learning needs.
	Strongly Agree	71 50%
	Agree	41 29%
	Neutral	23 16%
	Disagree	6 4%
	Strongly Disagree	1% 143 respondents
13.	3. My child sees a relationship between what is being taught and everyday life.	
	Strongly Agree	63 44%
	Agree	53 37%

	Neutral	20 14%
	Disagree	6 4%
	Strongly Disagree	1% 143 respondents
14.	Clear learning expectations are set for my child	J.
	Strongly Agree	64 45%
	Agree	62 44%
	Neutral	11 8%
	Disagree	3 2%
	Strongly Disagree	1% 142 respondents
15.	My child's understanding of what was taught is	regularly assessed.
	Strongly Agree	63 44%
	Agree	61 43%
	Neutral	12 8%
	Disagree	3 2%
	Strongly Disagree	3 2% 142 respondents
16.	Our school works to keep instructional time free	
	Strongly Agree	59 41%

Agree 60 42% Neutral 18 13% Disagree 1% 4 3% Strongly Disagree 143 respondents 17. My child's teachers keep me informed regularly about my child's progress and how they are being graded. 71 49% Strongly Agree Agree 50 35% Neutral 12 8% Disagree 8 6% Strongly Disagree 3 2% 144 respondents 18. My child's teachers report on my child's progress in easy to understand language. Strongly Agree 71 50% Agree 53 37% Neutral 15 10% Disagree 1% Strongly Disagree 3 2% 143 respondents 19. Teachers schedule conferences to share student learning progress with families.

Powered by AdvancED eProve

Strongly Agree 69 48% 60 42% Agree Neutral 11 8% Disagree 1% Strongly Disagree 1% 143 respondents 20. My child is prepared for success in the next school year. Strongly Agree 64 45% Agree 54 38% Neutral 16 11% Disagree 7 5% Strongly Disagree 1% 143 respondents 21. Families are encouraged to volunteer. Strongly Agree 63 45% Agree 60 43% Neutral 16 11% 1% Disagree 141 respondents 22. Families are given the opportunity to participate on school committees.

Strongly Agree 62 44% Agree 67 48% Neutral 11 8% Disagree 1% 141 respondents 23. I am well-informed of the school's goals and activities. Strongly Agree 60 42% Agree 61 43% Neutral 18 13% 1% Disagree Strongly Disagree 1% 142 respondents 24. Our school reports the achievement of school goals. Strongly Agree 58 41% Agree 59 42% Neutral 21 15% Disagree 1% 1% Strongly Disagree 141 respondents **25.** Our school provides opportunities for parents to be involved through the School Advisory Council (SAC) and/or the School Advisory Forum (SAF).

Strongly Agree 62 45% Agree 55 40% Neutral 20 14% Strongly Disagree 1% 139 respondents 26. The School Improvement Plan (SIP) is regularly reviewed and revised through the School Advisory Council (SAC). Strongly Agree 50 36% Agree 43 31% Neutral 44 31% Disagree 1% Strongly Disagree 1% 140 respondents 27. Our school communicates information in ways that are easy for families to understand. Strongly Agree 62 44% Agree 63 44% Neutral 13 9% Disagree 1% Strongly Disagree 1% 142 respondents 28. Teachers regularly post information online or send home a newsletter.

Strongly Agree 70 49% Agree 56 39% Neutral 11 8% 4 3% Disagree Strongly Disagree 1% 143 respondents 29. Our school asks families for their ideas on the best way to communicate school-related information. 44 31% Strongly Agree Agree 59 42% Neutral 30 21% 5 4% Disagree Strongly Disagree 3 2% 141 respondents 30. Our school asks for family input when changing rules or policies. Strongly Agree 43 30% Agree 51 36% Neutral 42 30% 4 3% Disagree Strongly Disagree 1% 142 respondents

G. Additional Information

1. What else would you like to tell us?

Free form text answers are available in the exported CSV report